



## GUJARAT STATE FERTILIZERS & CHEMICALS LIMITED

Regd. Office: PO: Fertilizernagar-391750, Dist: Vadodara, Gujarat, India  
CIN No. L99999GJ1962PLC001121 Tel: (0265) 2242451/651/751

Email: ho@gsfcltd.com Web: www.gsfclimited.com

### Extract of Standalone & Consolidated Unaudited Financial Results for the quarter and half year ended 30<sup>th</sup> September, 2023

(₹ in Lakhs)

Sr. No.	Particulars	Standalone			Consolidated		
		Quarter ended	Quarter ended	Half year ended	Quarter ended	Quarter ended	Half year ended
		30-Sep-23	30-Sep-22	30-Sep-23	30-Sep-23	30-Sep-22	30-Sep-23
1	Total income from operations	301,737	240,532	504,890	311,872	248,768	518,164
2	Net Profit / (Loss) for the period (before tax, exceptional items)	36,250	41,803	50,279	38,698	41,527	53,345
3	Net Profit / (Loss) for the period before tax (after exceptional items)	36,250	41,803	50,279	38,698	41,527	53,345
4	Net Profit / (Loss) for the period after tax (after exceptional items)	28,483	28,924	39,108	30,891	28,527	42,137
5	Total Comprehensive Income for the period [Comprising Profit/(Loss) for the period (after tax) and Other Comprehensive Income (after tax)]	23,007	87,647	67,219	25,415	87,250	70,248
6	Equity Share Capital	7,970	7,970	7,970	7,970	7,970	7,970
7	Earnings Per Share (of Rs. 2/- each) (for continuing and discontinued operations)						
	1. Basic (in Rs.):	7.14	7.26	9.81	7.75	7.16	10.57
	2. Diluted (in Rs.):	7.14	7.26	9.81	7.75	7.16	10.57

#### Notes:

- The above is an extract of the detailed format of Quarterly Financial Results filed with the Stock Exchanges under Regulation 33 of the SEBI (Listing and Other Disclosure Requirements) Regulations, 2015. The full format of the Quarterly Financial Results are available on the Stock Exchange websites (<http://www.nseindia.com> and <http://www.bseindia.com>) and on Company's website (<http://www.gsfclimited.com>)
- The Statutory Auditors of the Company have conducted a 'limited review' of the results for the quarter ended on 30<sup>th</sup> September, 2023.

Date: 07<sup>th</sup> November 2023  
Place: Gandhinagar

For Gujarat State Fertilizers & Chemicals Ltd  
MUKESH PURI, IAS  
Managing Director (DIN - 03582870)





## GUJARAT STATE FERTILIZERS & CHEMICALS LIMITED

Regd. Office: PO: Fertilizernagar-391750, Dist: Vadodara, Gujarat, India

CIN No. L99999GJ1962PLC001121 Tel: (0265) 2242451/651/751

Email: ho@gsfcltd.com Web: www.gsfclimited.com

### Extract of Standalone & Consolidated Unaudited Financial Results for the quarter and half year ended 30<sup>th</sup> September, 2023

(₹ in Lakhs)

Sr. No.	Particulars	Standalone			Consolidated		
		Quarter ended	Quarter ended	Half year ended	Quarter ended	Quarter ended	Half year ended
		30-Sep-23	30-Sep-22	30-Sep-23	30-Sep-23	30-Sep-22	30-Sep-23
1	Total income from operations	301,737	240,532	504,890	311,872	248,768	518,164
2	Net Profit / (Loss) for the period (before tax, exceptional items)	36,250	41,803	50,279	38,698	41,527	53,345
3	Net Profit / (Loss) for the period before tax (after exceptional items)	36,250	41,803	50,279	38,698	41,527	53,345
4	Net Profit / (Loss) for the period after tax (after exceptional items)	28,483	28,924	39,108	30,891	28,527	42,137
5	Total Comprehensive Income for the period [Comprising Profit/(Loss) for the period (after tax) and Other Comprehensive Income (after tax)]	23,007	87,647	67,219	25,415	87,250	70,248
6	Equity Share Capital	7,970	7,970	7,970	7,970	7,970	7,970
7	Earnings Per Share (of Rs. 2/- each) (for continuing and discontinued operations)						
	1. Basic (in Rs.):	7.14	7.26	9.81	7.75	7.16	10.57
	2. Diluted (in Rs.):	7.14	7.26	9.81	7.75	7.16	10.57

**Notes:**

- The above is an extract of the detailed format of Quarterly Financial Results filed with the Stock Exchanges under Regulation 33 of the SEBI (Listing and Other Disclosure Requirements) Regulations, 2015. The full format of the Quarterly Financial Results are available on the Stock Exchange websites (<http://www.nseindia.com> and <http://www.bseindia.com>) and on Company's website (<http://www.gsfclimited.com>)
- The Statutory Auditors of the Company have conducted a 'limited review' of the results for the quarter ended on 30<sup>th</sup> September, 2023.

Date: 07<sup>th</sup> November 2023  
Place: Gandhinagar

For Gujarat State Fertilizers & Chemicals Ltd  
MUKESH PURI, IAS  
Managing Director (DIN - 03582870)





GUJARAT STATE FERTILIZERS & CHEMICALS LIMITED

Regd. Office: PO: Fertilizernagar-391170, Dist: Vadodra, Gujarat, India
CIN No. L39999GJ192PLC001121 Tel: (02655) 2242451/651751

Extract of Standalone & Consolidated Unaudited Financial Results for the quarter ended 30th June, 2023

Table with 6 columns: Sr. No., Particulars, Standalone (20-Jun-23, 30-Jun-22), Consolidated (30-Jun-23, 30-Jun-22). Rows include Total Income from operations, Net Profit/Loss, Total Comprehensive Income, Earnings Per Share, etc.

Notes: 1. The above is an extract of the detailed formal of Quarterly Financial Results filed with the Stock Exchanges... 2. The statutory Auditor of the Company has conducted a limited review of the results for the quarter ended on 30th June, 2023.

For Gujarat State Fertilizers & Chemicals Ltd. MUKESH PURI MANAGING DIRECTOR (DIN-02582676)

Date: 8th August, 2023 Place: Gandhinagar

PUBLIC ANNOUNCEMENT section for Valiant Laboratories Limited, including details about the company's formation and financial results.

LINK Intime section for Link Intime India Private Limited, including details about the company's formation and financial results.

UNIS TOWER CAPITAL PRIVATE LIMITED section, including details about the company's formation and financial results.

PUBLIC NOTICE section for RITA NARENDRA GALBRA, including details about the company's formation and financial results.

ASHIANA HOUSING LIMITED section, including details about the company's formation and financial results.

STATEMENT OF STANDALONE AND CONSOLIDATED UNAUDITED FINANCIAL RESULTS FOR THE QUARTER ENDED ON 30TH JUNE, 2023. Table with 6 columns: Sr. No., Particulars, Standalone (30.06.2023, 31.03.2023), Consolidated (30.06.2023, 31.03.2023).

Notes: 1. The Unaudited Consolidated and Standalone Financial Results for the Quarter ended on 30th June, 2023 have been reviewed by the Audit Committee... 2. The above results are an extract of the detailed formal of the Financial Results for Quarter ended on 30th June 2023...

Place: New Delhi Date: 08th August, 2023

HINDUSTAN ORGANIC CHEMICALS LIMITED (A Government of India Enterprise)

Regd. & Corporate Office: Post Bag No. 18, Ambikapur Post, Ernakulam Dt. Kerala - 682302 CIN: L39999KL1066G0007753

EXTRACT OF UNAUDITED FINANCIAL RESULTS FOR THE QUARTER ENDED 30TH JUNE 2023. Table with 6 columns: Sr. No., Particulars, Standalone (30-06-2023, 31-03-2023), Consolidated (30-06-2023, 31-03-2023).

Notes: The above is an extract of detailed formal of Quarterly/Annual Financial Results filed with the Stock Exchange under Regulations 33 & 52 of SEBI (Listing Obligations and Disclosures Requirements) Regulation, 2015...

Place: Kochi, Kerala Date: 8th August 2023

વ્યવહાર માટે

Table with exchange rates for various currencies including USD, EUR, and GBP.

ન્યૂઝ ઇન બોક્સ

કેરેડા સોલ્યુશન્સ લિમિટેડ નવા ડિજિટલ નિમણૂક કરી

એચઆર સ્ટાફ 247 બેઝિક સર્વિસ પ્રુવિડરના ભારતીય સ્તરમાં બેઝિક બનાવી

નિરક્ષ સેલ્યુલોઝ LAFPH અને MMCF-આધારિત કાપડ માટે વેગ આપ્યો

વારિ એનર્જી સિમિટેડ એક હજાર કરોડનું ઇકોનોમિક ડેવલપમેન્ટ કમ્પ્લેક્સ

હિન્દવે 5000 લાખ સુધી આર્થિક સુવિધા માટે WMPSC સથે યોજાયેલ સર્કલો

શ્રીયા પાવર એન્ડ ટીલોમેટરી વાર માટે ગ્રીન પ્રોજેક્ટના અંતમાં સન્માનિત

ભાસ્કર વિશેષ રિપોર્ટની કારણે અણગમી સહિત ત્રણ અબજોપતિની સંપત્તિ 8 લાખ કરોડ ઘટી

હિન્દનગર્ગે નામાંકિત કંપનીઓના 14.3 લાખ કરોડ રૂપિયા ડૂબાડીને માત્ર 1,300 કરોડની મામૂલી કમાણી કરી

શોટ સેલિંગથી કમાણી કરવી પડકારજનક

ભાસ્કર Analysis નેગેટિવ રિટર્નવાળા મ્યુચ્યુઅલ ફંડ 2022-23માં 6 ગણા વધ્યા

ઈક્વિટી માર્કેટની તેજ પર મ્યુચ્યુઅલ ફંડ સ્ટ્રીમ્સનો આધાર નથી!, 342 ફંડ સ્ટ્રીમથી રોકાણકારોને નુકસાન

ઈક્વિટી માર્કેટની મુશ્કેલ આંતરિક સ્થિતિને કારણે ઈક્વિટી માર્કેટનો મ્યુચ્યુઅલ ફંડ 2022-23માં 6 ગણા વધ્યા...

અર્થતંત્રમાં 33% હિસ્સો એમએસએમઈ સેક્ટરનો દેશમાં MSME ક્ષેત્રે ધિરાણ માગ 40 લાખ કરોડ આંગી જશે આદિત્ય બિરલા ફાઇ. દ્વારા ઉદ્યોગ વ્હસ્ પ્લેટફોર્મ રજૂ

ધિરાણ સુરક્ષા, ધિરાણ, માનવ સંસાધન અને મ્યુચ્યુઅલ સેવાઓ સહિત એમએસએમઈ સેક્ટરને આર્થિક સુવિધા આપવા માટે...

રિઝર્વ ઓફ ડ્રાઇ વ્યાજઢરના નિર્ણય પૂર્વે બજારમાં સાવચેતી રૂપિયામાં નિરુસ્તાહી ટ્રેન્ડ અને FTAની વેચવાલીથી શેરમાર્કેટમાં નિરાશા રહી

માર્કેટને ટૂંક પોર્ટફોલિયો સરોવર સાથે રિઝર્વ ઓફ ડ્રાઇ વ્યાજઢરના નિર્ણય પૂર્વે બજારમાં સાવચેતી રૂપિયામાં નિરુસ્તાહી ટ્રેન્ડ અને FTAની વેચવાલીથી શેરમાર્કેટમાં નિરાશા રહી...

ટીકોટોસ સુપરચાર્જ સેન સોલ્યુશન્સનો આર્થિકીનો ગુરુવાચ્ય

ટીકોટોસ સુપરચાર્જ સેન સોલ્યુશન્સના આર્થિકીનો ગુરુવાચ્યમાં કંપનીની સુવિકાસ, ગુરુવાચ્ય, કોર્પોરેટ ગવર્નન્સ અને સુવિકાસ વગેરેની વિસ્તૃત રીપોર્ટ પ્રસ્તુત કરવામાં આવી છે...

દેશમાં કેડિટ કાર્ડ ડિકોલ્ટ રકમ વધીને 3.4072 કરોડ પહોંચી

દેશમાં કેડિટ કાર્ડ ડિકોલ્ટ રકમ વધીને 3.4072 કરોડ પહોંચી છે. આમાંથી 3.4072 કરોડ રકમનો ડિકોલ્ટ થયેલ છે...

લક્ષ્મી મકાનોની કિંમત 5 વર્ષમાં 24% વધી: એગ્રોસેક્ટ

લક્ષ્મી મકાનોની કિંમત 5 વર્ષમાં 24% વધી છે. આમાંથી 24% વધારો થયેલ છે...

ટકાઉ ખેતીને પ્રોત્સાહન આપવા જીએવીએલની ઉત્તમ કામગીરી

જીએવીએલની ઉત્તમ કામગીરીને પ્રોત્સાહન આપવા માટે સરકારે ટકાઉ ખેતીને પ્રોત્સાહન આપવાનો નિર્ણય લીધો છે...

GMDC Gujarat Motor Vehicle Dealers Association Logo and Information

GUJARAT STATE FERTILISERS & CHEMICALS LIMITED Logo and Contact Information

Table with financial data for Gujarat State Fertilizers & Chemicals Limited, including quarterly and consolidated figures.

ભાસ્કર વિશેષ રિપોર્ટની કારણે અણગમી સહિત ત્રણ અબજોપતિની સંપત્તિ 8 લાખ કરોડ ઘટી

Table with financial data for Hindanagar, including quarterly and consolidated figures.

Bloomberg Logo and Text

GMDC Logo and Text

GUJARAT STATE FERTILISERS & CHEMICALS LIMITED Logo and Text

Declaration of Results of E-voting conducted for Postal Ballot... Pursuant to Section 173 of the Companies Act, 2013 read with the Companies (Management & Administration) Rules, 2014...

By Order of the Board of Directors, For Rajaj Healthcare Limited... Company Secretary

Dvara Kshetriya Gramin Financial Services Private Limited... Regd. Office: ITM Research Park, Phase 1, 10th Floor, Karagam Village, Taramani, Chennai - 600 113

Statement of Audited Standalone Financial Results for the quarter and year ended 31st March 2023. Table with columns for Particulars, Quarter ended 31-Mar-2023, 31-Dec-2022, 31-Mar-2022, 31-Mar-2021, 31-Mar-2020.

Notes: a. The above are extracted from the detailed format of audited financial results for the quarter and year ended 31 March 2023 filed with the stock exchange... b. The audited standalone financial results for the quarter and year ended 31 March 2023 have been reviewed by the Audit Committee...

For Dvara Kshetriya Gramin Financial Services Private Limited... Managing Director & CEO

Dvara Kshetriya Gramin Financial Services Private Limited... Regd. Office: ITM Research Park, Phase 1, 10th Floor, Karagam Village, Taramani, Chennai - 600 113

Statement of Audited Consolidated Financial Results for the quarter and year ended 31st March 2023. Table with columns for Particulars, Quarter ended 31-Mar-2023, 31-Dec-2022, 31-Mar-2022, 31-Mar-2021, 31-Mar-2020.

Notes: a. The above are extracted from the detailed format of audited financial results for the quarter and year ended 31 March 2023 filed with the stock exchange... b. The audited consolidated financial results for the quarter and year ended 31 March 2023 have been reviewed by the Audit Committee...

For Dvara Kshetriya Gramin Financial Services Private Limited... Managing Director & CEO

GANESHA ECOSPHERE LIMITED... Regd. Office: Rajpur (Rajni), Kaji Road, Dist: Kuzhambur - 200304 (K.P.)

Extract of Audited Consolidated Financial Results for the Quarter and Year ended 31st March 2023. Table with columns for Particulars, Quarter ended 31-Mar-2023, 31-Dec-2022, 31-Mar-2022, 31-Mar-2021, 31-Mar-2020.

Notes: a. The Group does not have any Exceptional and Extraordinary item to report for the above results... b. Pursuant to the Companies (Management & Administration) Rules, 2014...

For GANESHA ECOSPHERE LIMITED... (Shyam Sundar Sharma), Chairman

GUJARAT STATE FERTILIZERS & CHEMICALS LIMITED... P.O. FERTILIZERNAGAR, DIST. VADODRA - 391750

EXTRACT OF STANDALONE & CONSOLIDATED AUDITED FINANCIAL RESULTS FOR THE QUARTER/YEAR ENDED 31st MARCH, 2023. Table with columns for Particulars, Quarter ended 31-Mar-2023, 31-Dec-2022, 31-Mar-2022, 31-Mar-2021, 31-Mar-2020.

Notes: The above is an extract of the detailed format of Quarterly Financial Results filed with the Stock Exchanges under Regulation 33 of the SEBI (Listing and Other Disclosure Requirements) Regulations, 2015.

For Gujarat State Fertilizers & Chemicals Ltd... MUKESH PURI, Managing Director

SESHAYEE PAPER AND BOARDS LIMITED... Regd. Office: Palpanam, Nambal District, Coimbatore 642 005

NOTICE: A meeting for the 6th Annual General Meeting (AGM) of the Members of the Company will be held on Saturday, the 26th May 2023 at 11.00 AM IST through Video Conferencing (VC) in Compliance with General Circular No. 20/2020, 14/2020, 17/2020, 20/2021, 21/2021, 02/2022, 03/2022, 05/2022, 10/2022, 11/2022 issued by the Ministry of Corporate Affairs (MCA) and Circular No. SEBI/HO/CFD/Misc/DOP/2020/278...

In compliance with the Circulars referred to above, electronic copies of the Notice of the AGM and Annual Report 2022-23 have been sent to all the Members whose email IDs are registered with the Company (Depository Participants). These documents are also available for download on the Company's website www.seshayee.com...

In compliance with the provisions of Section 108 of the Companies Act, 2013 and Rule 20 and Rule 22 of the Companies (Management and Administration) Rules, 2014 and Regulation 44 of the SEBI (Listing Obligations and Disclosure Requirements), 2015, an amended form to file the Company's financial results for the quarter and year ended 31st March 2023 is available for download on the Company's website www.seshayee.com...

In compliance with the provisions of Section 108 of the Companies Act, 2013 and Rule 20 and Rule 22 of the Companies (Management and Administration) Rules, 2014 and Regulation 44 of the SEBI (Listing Obligations and Disclosure Requirements), 2015, an amended form to file the Company's financial results for the quarter and year ended 31st March 2023 is available for download on the Company's website www.seshayee.com...

For Seshayee Paper and Boards Limited... Senior Vice President & CFO

Get insights from wherever you are. Business Standard App Making Devices Smarter. Includes QR code and app download instructions.

SHIVAM AUTOTECH LIMITED... Regd. Office: 10, 1st Floor, Tower-A, Emaar Digital Greens, Sector-61, Golf Course Extension Road, Gurugram, Haryana-122102

EXTRACT OF AUDITED FINANCIAL RESULTS FOR THE QUARTER AND YEAR ENDED 31ST MARCH, 2023. Table with columns for Particulars, Quarter ended 31-Mar-2023, 31-Dec-2022, 31-Mar-2022, 31-Mar-2021, 31-Mar-2020.

Notes: 1. The above is an extract of the detailed format of Quarterly and Audited Financial Results filed with the Stock Exchanges under Regulation 33 of the SEBI (Listing Obligations and Disclosure Requirements) Regulations, 2015.

For and on behalf of Board of Directors of Shivam Autotech Limited... Neeraj Munjal, Managing Director

**SANDESH**

**VADODARA**

**FRIDAY, 26.05.2023 05**



**GUJARAT STATE FERTILIZERS & CHEMICALS LIMITED**

**P.O. FERTILIZERNAGAR, DIST. VADODARA - 391750**

**Regd. Office:PO: Fertilizernagar-391750, Dist: Vadodara, Gujarat, India**

**CIN No. L99999GJ1962PLC001121**

**Tel:(0265) 2242451/651/751 Email:ho@gsfcltd.com Web: www.gsfclimited.com**

**EXTRACT OF STANDALONE & CONSOLIDATED AUDITED FINANCIAL RESULTS FOR THE QUARTER/YEAR ENDED 31<sup>ST</sup> MARCH, 2023**

Sr. No.	Particulars	Standalone				Consolidated				(₹ in Lakhs)
		Quarter Ended	Quarter Ended	Year Ended	Year Ended	Quarter Ended	Quarter Ended	Year Ended	Year Ended	
		31-03-23	31-03-22	31-03-23	31-03-22	31-03-23	31-03-22	31-03-23	31-03-22	
1	Total income from operations	241,019	204,727	1,129,803	899,778	238,387	203,485	1,136,869	908,479	
2	Net Profit / (Loss) for the period (before tax, exceptional items)	32,071	44,265	156,754	130,489	30,525	43,529	154,268	131,521	
3	Net Profit / (Loss) for the period before tax (after exceptional items)	32,071	44,265	156,754	130,489	30,525	43,529	154,268	131,521	
4	Net Profit / (Loss) for the period after tax (after exceptional items)	24,049	29,226	129,308	89,090	22,491	28,565	126,592	89,858	
5	Total Comprehensive Income for the period [Comprising Profit/(Loss) for the period (after tax) and Other Comprehensive Income (after tax)]	21,228	122,798	39,444	261,223	19,671	122,113	36,729	261,967	
6	Equity Share Capital	7,970	7,970	7,970	7,970	7,970	7,970	7,970	7,970	
7	Earnings Per Share (of ₹ 2/- each) (for continuing and discontinued operations)									
	1. Basic (in ₹):	6.03	7.34	32.45	22.36	5.65	7.17	31.77	22.55	
	2. Diluted (in ₹):	6.03	7.34	32.45	22.36	5.65	7.17	31.77	22.55	

**Notes:**  
The above is an extract of the detailed format of Quarterly Financial Results filed with the Stock Exchanges under Regulation 33 of the SEBI (Listing and Other Disclosure Requirements) Regulations, 2015. The full format of the Quarterly Financial Results are available on the Stock Exchange websites (<http://www.nseindia.com> and <http://www.bseindia.com>) and on Company's website (<http://www.gsfclimited.com>)

For Gujarat State Fertilizers & Chemicals Ltd.

**MUKESH PURI**

Managing Director

(DIN - 03585870)

Date: 25<sup>th</sup> May, 2023

Place: Gandhinagar



## GUJARAT STATE FERTILIZERS & CHEMICALS LIMITED

P.O. FERTILIZERNAGAR, DIST. VADODARA - 391750

Regd. Office: P.O. Fertilizernagar-391750, Dist: Vadodara, Gujarat, India

CIN No. L99999GJ1962PLC001121 Tel: (0265) 2242451/651/751

Email: [hs@gstcltd.com](mailto:hs@gstcltd.com) Web: [www.gstclimited.com](http://www.gstclimited.com)

### EXTRACT OF STANDALONE & CONSOLIDATED UNAUDITED FINANCIAL RESULTS FOR THE QUARTER AND NINE MONTHS ENDED 31<sup>st</sup> DECEMBER, 2022

Sr. No.	Particulars	₹ in Lakhs					
		Standalone			Consolidated		
		Quarter ended 31-Dec-22	Quarter ended 31-Dec-21	9 Month ended 31-Dec-22	Quarter ended 31-Dec-22	Quarter ended 31-Dec-21	9 Month ended 31-Dec-22
1	Total income from operations	3,42,113	2,56,684	8,88,784	3,47,699	2,66,702	8,98,482
2	Net Profit / (Loss) for the period (before tax, exceptional items)	31,024	34,342	1,24,683	31,332	35,572	1,23,743
3	Net Profit / (Loss) for the period before tax (after exceptional items)	31,024	34,342	1,24,683	31,332	35,572	1,23,743
4	Net Profit / (Loss) for the period after tax (after exceptional items)	40,762	23,472	1,05,259	40,993	24,553	1,04,101
5	Total Comprehensive Income for the period (Comprising Profit/(Loss) for the period (after tax) and Other Comprehensive Income (after tax))	6,914	22,779	18,216	7,155	23,860	17,058
6	Equity Share Capital	7,970	7,970	7,970	7,970	7,970	7,970
7	Earnings Per Share (of ₹ 2/- each) (for continuing and discontinued operations)						
	1. Basic (in ₹):	10.23	5.89	26.42	10.28	6.16	26.12
	2. Diluted (in ₹):	10.23	5.89	26.42	10.28	6.16	26.12

#### Notes:

- The above is an extract of the detailed format of Quarterly Financial Results filed with the Stock Exchanges under Regulation 33 of the SEBI (Listing and Other Disclosure Requirements) Regulations, 2015. The full format of the Quarterly Financial Results are available on the Stock Exchange websites (<http://www.nseindia.com> and <http://www.bseindia.com>) and on Company's website (<http://www.gstclimited.com>)
- The statutory Auditors of the Company have conducted a 'limited review' of the results for the quarter ended on 31<sup>st</sup> December, 2022.

Date: 7<sup>th</sup> February 2023  
Place: Gandhinagar

For Gujarat State Fertilizers & Chemicals Ltd  
MUKESH PURI  
Managing Director (DIN - 03585870)



ગુજરાત સંચાઈ (વડોદરા આવૃત્તિ) ૧૧

બુધવાર, તા.૮ ફેબ્રુઆરી, ૨૦૨૩



## GUJARAT STATE FERTILIZERS & CHEMICALS LIMITED

P.O. FERTILIZERNAGAR, DIST. VADODARA - 391750

Regd. Office: P.O. Fertilizernagar-391750, Dist: Vadodara, Gujarat, India

CIN No. L99999GJ1962PLC001121 Tel: (0265) 2242451/651/751

Email: ho@gsfcltd.com Web: www.gsfclimited.com

### EXTRACT OF STANDALONE & CONSOLIDATED UNAUDITED FINANCIAL RESULTS FOR THE QUARTER AND NINE MONTHS ENDED 31<sup>ST</sup> DECEMBER, 2022

(₹ in Lakhs)

Sr. No.	Particulars	Standalone			Consolidated		
		Quarter ended	Quarter ended	9 Month ended	Quarter ended	Quarter ended	9 Month ended
		31-Dec-22	31-Dec-21	31-Dec-22	31-Dec-22	31-Dec-21	31-Dec-22
1	Total income from operations	3,42,113	2,56,684	8,88,784	3,47,899	2,66,702	8,98,482
2	Net Profit / (Loss) for the period (before tax, exceptional items)	31,024	34,342	1,24,683	31,332	35,572	1,23,743
3	Net Profit / (Loss) for the period before tax (after exceptional items)	31,024	34,342	1,24,683	31,332	35,572	1,23,743
4	Net Profit / (Loss) for the period after tax (after exceptional items)	40,752	23,472	1,05,259	40,993	24,553	1,04,101
5	Total Comprehensive Income for the period [Comprising Profit/(Loss) for the period (after tax) and Other Comprehensive Income (after tax)]	6,914	22,779	18,216	7,155	23,860	17,058
6	Equity Share Capital	7,970	7,970	7,970	7,970	7,970	7,970
7	Earnings Per Share (of ₹ 2/- each) (for continuing and discontinued operations)						
	1. Basic (in ₹):	10.23	5.89	26.42	10.28	6.16	26.12
	2. Diluted (in ₹):	10.23	5.89	26.42	10.28	6.16	26.12

**Notes:**

- The above is an extract of the detailed format of Quarterly Financial Results filed with the Stock Exchanges under Regulation 33 of the SEBI (Listing and Other Disclosure Requirements) Regulations, 2015. The full format of the Quarterly Financial Results are available on the Stock Exchange websites (<http://www.nseindia.com> and <http://www.bseindia.com>) and on Company's website (<http://www.gsfclimited.com>)
- The statutory Auditors of the Company have conducted a 'limited review' of the results for the quarter ended on 31<sup>st</sup> December, 2022.

Date: 7<sup>th</sup> February 2023  
Place: Gandhinagar

For Gujarat State Fertilizers & Chemicals Ltd  
MUKESH PURI  
Managing Director (DIN - 03585870)





## GUJARAT STATE FERTILIZERS & CHEMICALS LIMITED

Regd. Office: PO: Fertilizernagar-391750, Dist: Vadodara, Gujarat, India

CIN No. L99999GJ1962PLC001121 Tel: (0265) 2242451/651/751

Email: ho@gsfcltd.com Web: www.gsfclimited.com

### Extract of Standalone & Consolidated Unaudited Financial Results for the quarter and half year ended 30<sup>th</sup> September, 2022

(₹ in Lakhs)

Sr. No.	Particulars	Standalone			Consolidated		
		Quarter ended	Quarter ended	Half year ended	Quarter ended	Quarter ended	Half year ended
		30-Sep-22	30-Sep-21	30-Sep-22	30-Sep-22	30-Sep-21	30-Sep-22
1	Total income from operations	2,40,532	2,51,100	5,46,671	2,48,768	2,53,201	5,50,583
2	Net Profit / (Loss) for the period (before tax, exceptional items)	41,803	34,106	93,659	41,527	34,780	92,411
3	Net Profit / (Loss) for the period before tax (after exceptional items)	41,803	34,106	93,659	41,527	34,780	92,411
4	Net Profit / (Loss) for the period after tax (after exceptional items)	28,924	22,816	64,507	28,527	23,129	63,108
5	Total Comprehensive Income for the period [Comprising Profit/(Loss) for the period (after tax) and Other Comprehensive Income (after tax)]	87,647	32,428	11,302	87,250	32,941	9,903
6	Equity Share Capital	7,970	7,970	7,970	7,970	7,970	7,970
7	Earnings Per Share (of ₹ 2/- each) (for continuing and discontinued operations)						
	1. Basic (in ₹):	7.26	5.67	16.19	7.16	5.80	15.84
	2. Diluted (in ₹):	7.26	5.67	16.19	7.16	5.80	15.84

**Notes:**

- The above is an extract of the detailed format of Quarterly Financial Results filed with the Stock Exchanges under Regulation 33 of the SEBI (Listing and Other Disclosure Requirements) Regulations, 2015. The full format of the Quarterly Financial Results are available on the Stock Exchange websites (<http://www.nseindia.com> and <http://www.bseindia.com>) and on Company's website (<http://www.gsfclimited.com>)
- The statutory Auditors of the Company have conducted a 'limited review' of the results for the quarter ended on 30<sup>th</sup> September, 2022.

Date: 9<sup>th</sup> November 2022  
Place: Gandhinagar

For Gujarat State Fertilizers & Chemicals Ltd  
MUKESH PURI, IAS  
Managing Director (DIN - 03585870)





# GUJARAT STATE FERTILIZERS & CHEMICALS LIMITED

Regd. Office: PO: Fertilizernagar-391750, Dist: Vadodara, Gujarat, India  
CIN No. L99999GJ1962PLC001121 Tel: (0265) 2242451/651/751

Email: ho@gsfcltd.com Web: www.gsfclimited.com

## Extract of Standalone & Consolidated Unaudited Financial Results for the quarter and half year ended 30<sup>th</sup> September, 2022

(₹ in Lakhs)

Sr. No.	Particulars	Standalone			Consolidated		
		Quarter ended	Quarter ended	Half year ended	Quarter ended	Quarter ended	Half year ended
		30-Sep-22	30-Sep-21	30-Sep-22	30-Sep-22	30-Sep-21	30-Sep-22
1	Total income from operations	2,40,532	2,51,100	5,46,671	2,48,768	2,53,201	5,50,583
2	Net Profit / (Loss) for the period (before tax, exceptional items)	41,803	34,106	93,659	41,527	34,780	92,411
3	Net Profit / (Loss) for the period before tax (after exceptional items)	41,803	34,106	93,659	41,527	34,780	92,411
4	Net Profit / (Loss) for the period after tax (after exceptional items)	28,924	22,616	64,507	28,527	23,129	63,108
5	Total Comprehensive Income for the period [Comprising Profit/(Loss) for the period (after tax) and Other Comprehensive Income (after tax)]	87,647	32,428	11,302	87,250	32,941	9,903
6	Equity Share Capital	7,970	7,970	7,970	7,970	7,970	7,970
7	Earnings Per Share (of ₹ 2/- each) (for continuing and discontinued operations)						
	1. Basic (in ₹):	7.26	5.67	16.19	7.16	5.80	15.84
	2. Diluted (in ₹):	7.26	5.67	16.19	7.16	5.80	15.84

**Notes:**

- The above is an extract of the detailed format of Quarterly Financial Results filed with the Stock Exchanges under Regulation 33 of the SEBI (Listing and Other Disclosure Requirements) Regulations, 2015. The full format of the Quarterly Financial Results are available on the Stock Exchange websites (<http://www.nseindia.com> and <http://www.bseindia.com>) and on Company's website (<http://www.gsfclimited.com>)
- The statutory Auditors of the Company have conducted a 'limited review' of the results for the quarter ended on 30<sup>th</sup> September, 2022.

Date: 9<sup>th</sup> November 2022  
Place: Gandhinagar

For Gujarat State Fertilizers & Chemicals Ltd  
MUKESH PURI, IAS  
Managing Director (DIN - 03585870)





## GUJARAT STATE FERTILIZERS & CHEMICALS LIMITED

Regd. Office: P.O. Fertilizernagar - 391750, Dist: Vadodara, Gujarat, India  
CIN No. L99999GJ1962PLC001121 Tel: (0265) 2242451/6517751

Email: [info@gsfcltd.com](mailto:info@gsfcltd.com) Web: [www.gsfclimited.com](http://www.gsfclimited.com)

### Extract of Standalone & Consolidated Unaudited Financial Results for the quarter ended 30<sup>th</sup> June, 2022

Sr. No.	Particulars	₹ (in Lakhs)			
		Standalone		Consolidated	
		Quarter ended	Quarter ended	Quarter ended	Quarter ended
		30-Jun-22	30-Jun-21	30-Jun-22	30-Jun-21
1	Total Income from operations	3,06,139	1,87,267	3,01,815	1,85,091
2	Net Profit / (Loss) for the period (before tax and exceptional items)	51,856	17,776	50,884	17,640
3	Net Profit / (Loss) for the period before tax (after exceptional items)	51,856	17,776	50,884	17,640
4	Net Profit / (Loss) for the period after tax (after exceptional items)	35,583	13,776	34,581	13,611
5	Total Comprehensive Income for the period (Comprising Profit/(Loss) for the period (after tax) and Other Comprehensive Income (after tax))	(76,345)	83,218	(77,347)	83,053
6	Equity Share Capital	7,970	7,970	7,970	7,970
7	Earnings Per Share (of ₹ 2/- each) (for continuing and discontinued operations)				
	1. Basic (in ₹)	8.93	3.46	8.68	3.42
	2. Diluted (in ₹)	8.93	3.46	8.68	3.42

#### Notes:

- The above is an extract of the detailed format of Quarterly Financial Results filed with the Stock Exchanges under Regulation 33 of the SEBI (Listing and Other Disclosure Requirements) Regulations, 2015. The full format of the Quarterly Financial Results are available on the Stock Exchange websites (<http://www.nseindia.com> and <http://www.bseindia.com>) and on Company's website (<http://www.gsfclimited.com>)
- The Statutory Auditors of the Company have conducted a limited review of the results for the quarter ended on 30<sup>th</sup> June, 2022.

Date: 21<sup>st</sup> July, 2022  
Place: Gandhinagar

For Gujarat State Fertilizers & Chemicals Ltd  
MUKESH PURI  
Managing Director



સાંસ્કૃતિક-સંસ્કૃતિક

05

SANDESH

VADODARA

FRIDAY, 22-07-2022



**GUJARAT STATE FERTILIZERS & CHEMICALS LIMITED**

Regd. Office: PO: Fertilizernagar-391750, Dist: Vadodara, Gujarat, India  
CIN No. L99999GJ1962PLC001121 Tel: (0265) 2242451/651/751

Email: [gsfc@gsfc.com](mailto:gsfc@gsfc.com) Web: [www.gsfc.com](http://www.gsfc.com)

Extract of Standalone & Consolidated Unaudited  
Financial Results for the quarter ended 30<sup>th</sup> June, 2022

Sr. No.	Particulars	Standalone		Consolidated	
		Quarter ended		Quarter ended	
		30-Jun-22	30-Jun-21	30-Jun-22	30-Jun-21
1	Total Income from operations	3,06,139	1,87,267	3,01,815	1,85,091
2	Net Profit / (Loss) for the period (before tax and exceptional items)	51,856	17,776	50,884	17,640
3	Net Profit / (Loss) for the period before tax (after exceptional items)	51,856	17,776	50,884	17,640
4	Net Profit / (Loss) for the period after tax (after exceptional items)	35,583	13,776	34,581	13,611
5	Total Comprehensive Income for the period [Comprising Profit/(Loss) for the period (after tax) and Other Comprehensive Income (after tax)]	(76,345)	83,218	(77,347)	83,053
6	Equity Share Capital	7,970	7,970	7,970	7,970
7	Earnings Per Share (of ₹ 2/- each) (for continuing and discontinued operations)	8.93	3.46	8.68	3.42
	1. Basic (in ₹):	8.93	3.46	8.68	3.42
	2. Diluted (in ₹):				

Notes:

- The above is an extract of the detailed format of Quarterly Financial Results filed with the Stock Exchanges under Regulation 33 of the SEBI (Listing and Other Disclosure Requirements) Regulations, 2015. The full format of the Quarterly Financial Results are available on the Stock Exchange websites (<http://www.nseindia.com> and <http://www.bseindia.com>) and on Company's website (<http://www.gsfc.com>)
- The Statutory Auditors of the Company have conducted a 'limited review' of the results for the quarter ended on 30<sup>th</sup> June, 2022.

Date: 21<sup>st</sup> July, 2022  
Place: Gandhinagar

For Gujarat State Fertilizers & Chemicals Ltd  
MUKESH PURI  
Managing Director





## GUJARAT STATE FERTILIZERS & CHEMICALS LIMITED

P.O. FERTILIZERNAGAR, DIST. VADODARA - 391750  
 Regd. Office: PO: Fertilizernagar-391750, Dist: Vadodara, Gujarat, India  
 CIN No. L99999GJ1962PLC001121 Tel: (0265) 2242451/651/751  
 Email: ho@gsfcltd.com • Web: www.gsfclimited.com

### Extract of Standalone & Consolidated Audited Financial Results for the Quarter/Year ended 31<sup>st</sup> March, 2022

(₹ in Lakhs)

Sl. No.	Particulars	Standalone				Consolidated			
		Quarter Ended	Quarter Ended	Year Ended	Year Ended	Quarter Ended	Quarter Ended	Year Ended	Year Ended
		31-Mar-22	31-Mar-21	31-Mar-22	31-Mar-21	31-Mar-22	31-Mar-21	31-Mar-22	31-Mar-21
1	Total Income from operations	2,04,512	172,781	8,99,563	7,49,961	2,03,270	1,74,041	9,08,264	7,63,406
2	Net Profit / (Loss) for the period (before tax and exceptional items)	44,265	15,774	1,30,489	51,332	43,529	16,153	1,31,521	53,494
3	Net Profit / (Loss) for the period before tax (after exceptional items)	44,265	15,774	1,30,489	51,332	43,529	16,153	1,31,521	53,494
4	Net Profit / (Loss) for the period after tax (after exceptional items)	29,226	13,200	89,090	41,767	28,565	14,984	89,858	45,011
5	Total Comprehensive Income for the period [Comprising Profit/(Loss) for the period (after tax) and Other Comprehensive Income (after tax)]	1,22,798	1,10,028	2,61,223	2,39,411	1,22,113	1,11,812	2,61,967	2,42,655
6	Equity Share Capital	7,970	7,970	7,970	7,970	7,970	7,970	7,970	7,970
7	Earnings Per Share (of ₹ 2/- each) (for continuing and discontinued operations)								
	1. Basic (in ₹):	7.34	3.31	22.36	10.48	7.17	3.76	22.55	11.30
	2. Diluted (in ₹):	7.34	3.31	22.36	10.48	7.17	3.76	22.55	11.30

Note: The above is an extract of the detailed format of Quarterly Financial Results filed with the Stock Exchanges under Regulation 33 of the SEBI (Listing and Other Disclosure Requirements) Regulations, 2015. The full format of the Quarterly Financial Results are available on the Stock Exchange websites (<http://www.nseindia.com> and <http://www.bseindia.com>) and on Company's website (<http://www.gsfclimited.com>)

For Gujarat State Fertilizers & Chemicals Ltd

Date: 26<sup>th</sup> May, 2022  
 Place: Gandhinagar

MUKESH PURI  
 Managing Director



૧૩૧૬૨, ૨૬મા, ૨૦૨૨ 7

૧૩૧૬૨



## GUJARAT STATE FERTILIZERS & CHEMICALS LIMITED

P.O. FERTILIZERNAGAR, DIST. VADODARA - 391750

Regd. Office: PO: Fertilizernagar-391750, Dist: Vadodara, Gujarat, India

CIN No. L99999GJ1962PLC001121 Tel:(0265) 2242451/651/751

Email: ho@gsfcltd.com • Web: www.gsfclimited.com

### Extract of Standalone & Consolidated Audited Financial Results for the Quarter/Year ended 31<sup>st</sup> March, 2022

(₹ In Lakhs)

Sl. No.	Particulars	Standalone				Consolidated			
		Quarter Ended	Quarter Ended	Year Ended	Year Ended	Quarter Ended	Quarter Ended	Year Ended	Year Ended
		31-Mar-22	31-Mar-21	31-Mar-22	31-Mar-21	31-Mar-22	31-Mar-21	31-Mar-22	31-Mar-21
1	Total income from operations	2,04,512	172,781	8,99,563	7,49,961	2,03,270	1,74,041	9,08,264	7,63,406
2	Net Profit / (Loss) for the period (before tax and exceptional items)	44,265	15,774	1,30,489	51,332	43,529	16,153	1,31,521	53,494
3	Net Profit / (Loss) for the period before tax (after exceptional items)	44,265	15,774	1,30,489	51,332	43,529	16,153	1,31,521	53,494
4	Net Profit / (Loss) for the period after tax (after exceptional items)	29,226	13,200	89,090	41,767	28,565	14,984	89,858	45,011
5	Total Comprehensive Income for the period [Comprising Profit/(Loss) for the period (after tax) and Other Comprehensive Income (after tax)]	1,22,798	1,10,028	2,61,223	2,39,411	1,22,113	1,11,812	2,61,967	2,42,655
6	Equity Share Capital	7,970	7,970	7,970	7,970	7,970	7,970	7,970	7,970
7	Earnings Per Share (of ₹ 2/- each) (for continuing and discontinued operations)								
	1. Basic (in ₹):	7.34	3.31	22.36	10.48	7.17	3.76	22.55	11.30
	2. Diluted (in ₹):	7.34	3.31	22.36	10.48	7.17	3.76	22.55	11.30

Note: The above is an extract of the detailed format of Quarterly Financial Results filed with the Stock Exchanges under Regulation 33 of the SEBI (Listing and Other Disclosure Requirements) Regulations, 2015. The full format of the Quarterly Financial Results are available on the Stock Exchange websites (<http://www.nseindia.com> and <http://www.bseindia.com>) and on Company's website (<http://www.gsfclimited.com>)

For Gujarat State Fertilizers & Chemicals Ltd

Date: 26<sup>th</sup> May, 2022

Place: Gandhinagar

MUKESH PURI  
Managing Director





## GUJARAT STATE FERTILIZERS & CHEMICALS LIMITED

P.O. FERTILIZERNAGAR, DIST. VADODARA - 391750

Regd. Office: PO: Fertilizernagar-391750, Dist: Vadodara, Gujarat, India

CIN No. L99999GJ1962PLC001121 Tel:(0265) 2242451/651/751

Email: ho@gsfcltd.com • Web: www.gsfclimited.com

### Extract of Standalone & Consolidated Unaudited Financial Results for the quarter and nine months ended 31st December, 2021

(₹ in Lakhs)

Sl. No.	Particulars	Standalone			Consolidated		
		Quarter ended	Quarter ended	9 Month ended	Quarter ended	Quarter ended	9 Month ended
		31-Dec-21	31-Dec-20	31-Dec-21	31-Dec-21	31-Dec-20	31-Dec-21
1	Total Income from operations	2,56,684	2,08,647	6,95,051	2,66,702	2,14,614	7,04,994
2	Net Profit / (Loss) for the period (before tax exceptional and/or extraordinary items)	34,342	9,961	86,224	35,572	11,535	87,992
3	Net Profit / (Loss) for the period before tax (after exceptional and/or extraordinary items)	34,342	9,961	86,224	35,572	11,535	87,992
4	Net Profit / (Loss) for the period after tax (after exceptional and/or extraordinary items)	23,472	8,303	59,864	24,553	9,725	61,299
5	Total Comprehensive Income for the period [Comprising Profit/(Loss) for the period (after tax) and Other Comprehensive Income (after tax)]	22,779	45,568	1,38,425	23,860	46,990	1,39,854
6	Equity Share Capital	7,970	7,970	7,970	7,970	7,970	7,970
7	Earnings Per Share (of ₹ 2/- each) (for continuing and discontinued operations)						
	1. Basic (in ₹):	5.89	2.08	15.02	6.16	2.45	15.38
	2. Diluted (in ₹):	5.89	2.08	15.02	6.16	2.45	15.38

**Note:**

- The above is an extract of the detailed format of Quarterly Financial Results filed with the Stock Exchanges under Regulation 33 of the SEBI (Listing and Other Disclosure Requirements) Regulations, 2015. The full format of the Quarterly Financial Results are available on the Stock Exchange websites (<http://www.nseindia.com> and <http://www.bseindia.com>) and on Company's website (<http://www.gsfclimited.com>)
- The statutory Auditors of the Company have conducted a 'limited review' of the results for the quarter ended on 31st December, 2021.

For Gujarat State Fertilizers & Chemicals Ltd

MUKESH PURI  
Managing Director

Date: 28th January 2022

Place: Gandhinagar



## GUJARAT STATE FERTILIZERS & CHEMICALS LIMITED

P.O. FERTILIZERNAGAR, DIST. VADODARA - 391750

Regd. Office: PO: Fertilizernagar-391750, Dist: Vadodara, Gujarat, India

CIN No. L99999GJ1962PLC001121 Tel:(0265) 2242451/651/751

Email: ho@gsfcltd.com • Web: www.gsfclimited.com

### Extract of Standalone & Consolidated Unaudited Financial Results for the quarter and nine months ended 31st December, 2021 (₹ in Lakhs)

Sl. No.	Particulars	Standalone			Consolidated		
		Quarter ended	Quarter ended	9 Month ended	Quarter ended	Quarter ended	9 Month ended
		31-Dec-21	31-Dec-20	31-Dec-21	31-Dec-21	31-Dec-20	31-Dec-21
1	Total income from operations	2,56,684	2,08,647	6,95,051	2,66,702	2,14,614	7,04,994
2	Net Profit / (Loss) for the period (before tax, exceptional and/or extraordinary items)	34,342	9,961	86,224	35,572	11,535	87,992
3	Net Profit / (Loss) for the period before tax (after exceptional and/or extraordinary items)	34,342	9,961	86,224	35,572	11,535	87,992
4	Net Profit / (Loss) for the period after tax (after exceptional and/or extraordinary items)	23,472	8,303	59,864	24,553	9,725	61,293
5	Total Comprehensive Income for the period [Comprising Profit/(Loss) for the period (after tax) and Other Comprehensive Income (after tax)]	22,779	45,568	1,38,425	23,860	46,990	1,39,854
6	Equity Share Capital	7,970	7,970	7,970	7,970	7,970	7,970
7	Earnings Per Share (of ₹ 2/- each) (for continuing and discontinued operations)						
	1. Basic (in ₹):	5.89	2.08	15.02	6.16	2.45	15.38
	2. Diluted (in ₹):	5.89	2.08	15.02	6.16	2.45	15.38

**Note:**

- The above is an extract of the detailed format of Quarterly Financial Results filed with the Stock Exchanges under Regulation 33 of the SEBI (Listing and Other Disclosure Requirements) Regulations, 2015. The full format of the Quarterly Financial Results are available on the Stock Exchange websites (<http://www.nseindia.com> and <http://www.bseindia.com>) and on Company's website (<http://www.gsfclimited.com>)
- The statutory Auditors of the Company have conducted a 'limited review' of the results for the quarter ended on 31st December, 2021.

For Gujarat State Fertilizers & Chemicals Ltd

Date: 28th January 2022  
Place: Gandhinagar

MUKESH PURI  
Managing Director



## GUJARAT STATE FERTILIZERS & CHEMICALS LIMITED

P.O. FERTILIZERNAGAR, DIST. VADODARA - 391750

Regd. Office: PO: Fertilizernagar-391750, Dist: Vadodara, Gujarat, India

CIN No. L99999GJ1962PLC001121 Tel:(0265) 2242451/651/751

Email: ho@gsfcltd.com • Web: www.gsfclimited.com

Extract of Standalone & Consolidated Unaudited Financial Results for the quarter and half year ended 30th September, 2021

(₹ in Lakhs)

Sl. No.	Particulars	Standalone			Consolidated		
		Quarter ended	Quarter ended	Half Year ended	Quarter ended	Quarter ended	Half Year ended
		30-Sep-21	30-Sep-20	30-Sep-21	30-Sep-21	30-Sep-20	30-Sep-21
1	Total income from operations	2,51,100	2,07,151	4,38,367	2,53,201	2,11,093	4,38,292
2	Net Profit / (Loss) for the period (before tax, exceptional and/or extraordinary items)	34,106	21,643	51,882	34,780	22,006	52,420
3	Net Profit / (Loss) for the period before tax (after exceptional and/or extraordinary items)	34,106	21,643	51,882	34,780	22,006	52,420
4	Net Profit / (Loss) for the period after tax (after exceptional and/or extraordinary items)	22,616	17,083	36,392	23,129	17,275	36,740
5	Total Comprehensive Income for the period (Comprising Profit/(Loss) for the period (after tax) and Other Comprehensive Income (after tax))	32,428	26,460	1,15,646	32,941	26,652	1,15,994
6	Equity Share Capital	7,970	7,970	7,970	7,970	7,970	7,970
7	Earnings Per Share (of ₹ 2/- each) (for continuing and discontinued operations)						
	1. Basic (in ₹):	5.67	4.29	9.13	5.80	4.33	9.22
	2. Diluted (in ₹):	5.67	4.29	9.13	5.80	4.33	9.22

**Note:**

- (1) The above is an extract of the detailed format of Quarterly Financial Results filed with the Stock Exchanges under Regulation 33 of the SEBI (Listing and Other Disclosure Requirements) Regulations, 2015. The full format of the Quarterly Financial Results are available on the Stock Exchange websites (<http://www.nseindia.com> and <http://www.bseindia.com>) and on Company's website (<http://www.gsfclimited.com>)
- (2) The statutory Auditors of the Company have conducted a 'limited review' of the results for the quarter ended on 30th September, 2021.

Date: 28th October 2021  
Place: Gandhinagar

For Gujarat State Fertilizers & Chemicals Ltd  
MUKESH PURI  
Managing Director



# GUJARAT STATE FERTILIZERS & CHEMICALS LIMITED

Regd. Office: PO: Fertilizernagar-391750, Dist: Vadodara, Gujarat, India

CIN No. L89999GJ1962PLC001121 Tel: (0265) 2242451/651/751

Email: ho@gsfcltd.com Web: www.gsfclimited.com

## Extract of Standalone & Consolidated Unaudited Financial Results for the quarter ended 30<sup>th</sup> June, 2021

Sr. No.	Particulars	₹ In Laths			
		Standalone		Consolidated	
		Quarter ended		Quarter ended	
		30-Jun-21	30-Jun-20	30-Jun-21	30-Jun-20
1	Total income from operations	187,267	161,382	185,091	163,658
2	Net Profit / (Loss) for the period (before tax, exceptional and/or extraordinary items)	17,776	3,954	17,640	3,800
3	Net Profit / (Loss) for the period before tax (after exceptional and/or extraordinary items)	17,776	3,954	17,640	3,800
4	Net Profit / (Loss) for the period after tax (after exceptional and/or extraordinary items)	13,776	3,181	13,611	3,027
5	Total Comprehensive Income for the period (Comprising Profit/(Loss) for the period (after tax) and Other Comprehensive income (after tax))	83,218	57,335	83,053	57,201
6	Equity Share Capital	7,970	7,970	7,970	7,970
7	Earnings Per Share (of ₹ 2/- each) (for continuing and discontinued operations):				
	1. Basic (in ₹)	3.46	0.80	3.42	0.76
	2. Diluted (in ₹)	3.46	0.80	3.42	0.76

**Notes:**

- The above is an extract of the detailed format of Quarterly Financial Results filed with the Stock Exchanges under Regulation 33 of the SEBI (Listing and Other Disclosure Requirements) Regulations, 2015. The full format of the Quarterly Financial Results are available on the Stock Exchange websites (<http://www.nseindia.com> and <http://www.bseindia.com>) and on Company's website (<http://www.gsfclimited.com>)
- The statutory Auditors of the Company have conducted a 'limited review' of the results for the quarter ended on 30<sup>th</sup> June, 2021.

Date: 11<sup>th</sup> August, 2021  
Place: Gandhinagar

For Gujarat State Fertilizers & Chemicals Ltd  
MUKESH PURI  
Managing Director





## GUJARAT STATE FERTILIZERS & CHEMICALS LIMITED

Regd. Office: PO: Fertilizernagar-391750, Dist: Vadodara, Gujarat, India

CIN No. L99999GJ1962PLC001121 Tel: (0265) 2242451/651/751

Email: ho@gsfcltd.com Web: www.gsfclimited.com

### Extract of Standalone & Consolidated Unaudited Financial Results for the quarter ended 30<sup>th</sup> June, 2021

(₹ in Lakhs)

Sr. No.	Particulars	Standalone		Consolidated	
		Quarter ended		Quarter ended	
		30-Jun-21	30-Jun-20	30-Jun-21	30-Jun-20
1	Total income from operations	187,267	161,382	185,091	163,658
2	Net Profit / (Loss) for the period (before tax, exceptional and /or extraordinary items)	17,776	3,954	17,640	3,800
3	Net Profit / (Loss) for the period before tax (after exceptional and/ or extraordinary items)	17,776	3,954	17,640	3,800
4	Net Profit / (Loss) for the period after tax (after exceptional and/ or extraordinary items)	13,776	3,181	13,611	3,027
5	Total Comprehensive Income for the period [Comprising Profit/(Loss) for the period (after tax) and Other Comprehensive Income (after tax)]	83,218	57,355	83,053	57,201
6	Equity Share Capital	7,970	7,970	7,970	7,970
7	Earnings Per Share (of ₹ 2/- each) (for continuing and discontinued operations)				
	1. Basic (in ₹):	3.46	0.80	3.42	0.76
	2. Diluted (in ₹):	3.46	0.80	3.42	0.76

#### Notes:

- The above is an extract of the detailed format of Quarterly Financial Results filed with the Stock Exchanges under Regulation 33 of the SEBI (Listing and Other Disclosure Requirements) Regulations, 2015. The full format of the Quarterly Financial Results are available on the Stock Exchange websites (<http://www.nseindia.com> and <http://www.bseindia.com>) and on Company's website (<http://www.gsfclimited.com>)
- The statutory Auditors of the Company have conducted a 'limited review' of the results for the quarter ended on 30<sup>th</sup> June, 2021.

Date: 11<sup>th</sup> August, 2021

Place: Gandhinagar

For Gujarat State Fertilizers & Chemicals Ltd

MUKESH PURI

Managing Director

Ahmedabad



## GUJARAT STATE FERTILIZERS & CHEMICALS LIMITED

Regd. Office: PO: Fertilizernagar-391750, Dist: Vadodara, Gujarat, India  
CIN No. L99999GJ1962PLC001121 Tel: (0265) 2242451/651/751

Email: ho@gsfcltd.com Web: www.gsfclimited.com

### Extract of Standalone & Consolidated Audited Financial Results for the Quarter/Year ended 31st March, 2021

Sr. No.	Particulars	₹ in Lakhs							
		Standalone				Consolidated			
		Quarter ended 31-Mar-21	Quarter ended 31-Mar-20	Year ended 31-Mar-21	Year ended 31-Mar-20	Quarter ended 31-Mar-21	Quarter ended 31-Mar-20	Year ended 31-Mar-21	Year ended 31-Mar-20
1	Total income from operations	1,72,781	1,84,578	7,49,961	7,62,082	1,74,041	1,86,286	7,63,406	7,79,798
2	Net Profit / (Loss) for the period (before tax, exceptional and/or extraordinary items)	15,774	7,797	51,332	12,698	16,153	8,788	53,494	14,092
3	Net Profit / (Loss) for the period before tax (after exceptional and/or extraordinary items)	15,774	7,797	51,332	12,698	16,153	8,788	53,494	14,092
4	Net Profit / (Loss) for the period after tax (after exceptional and/or extraordinary items)	13,200	5,259	41,767	9,870	14,984	6,185	45,011	10,965
5	Total Comprehensive Income for the period [Comprising Profit / (Loss) for the period (after tax) and Other Comprehensive Income (after tax)]	1,10,028	(38,013)	2,39,411	(36,431)	1,11,812	(37,090)	2,42,655	(35,339)
6	Equity Share Capital	7,970	7,970	7,970	7,970	7,970	7,970	7,970	7,970
7	Earnings Per Share (of ₹ 2/- each) (for continuing and discontinued operations)								
	1. Basic (in ₹):	3.31	1.32	10.48	2.48	3.76	1.55	11.30	2.75
	2. Diluted (in ₹):	3.31	1.32	10.48	2.48	3.76	1.55	11.30	2.75

**Note:**

The above is an extract of the detailed format of Quarterly Financial Results filed with the Stock Exchanges under Regulation 33 of the SEBI (Listing and Other Disclosure Requirements) Regulations, 2015. The full format of the Quarterly Financial Results are available on the Stock Exchange websites (<http://www.nseindia.com> and <http://www.bseindia.com>) and on Company's website (<http://www.gsfclimited.com>)

Date: 27<sup>th</sup> May, 2021  
Place: Gandhinagar

For Gujarat State Fertilizers & Chemicals Ltd.  
MUKESH PURI  
Managing Director

શુક્રવાર, તા. ૨૮ મે, ૨૦૨૧

ગુજરાત સમાચાર (વડોદરા આવૃત્તિ) ૧૧



## GUJARAT STATE FERTILIZERS & CHEMICALS LIMITED

Regd. Office: PO: Fertilizernagar-391750, Dist: Vadodara, Gujarat, India  
CIN No. L99999GJ1962PLC001121 Tel: (0265) 2242451/651/751

Email: ho@gsfcltd.com Web: www.gsfclimited.com

### Extract of Standalone & Consolidated Audited Financial Results for the Quarter/Year ended 31st March, 2021

Sr. No.	Particulars	(₹ in Lakhs)							
		Standalone				Consolidated			
		Quarter ended 31-Mar-21	Quarter ended 31-Mar-20	Year ended 31-Mar-21	Year ended 31-Mar-20	Quarter ended 31-Mar-21	Quarter ended 31-Mar-20	Year ended 31-Mar-21	Year ended 31-Mar-20
1	Total income from operations	1,72,781	1,84,578	7,48,981	7,62,082	1,74,041	1,86,286	7,83,406	7,79,798
2	Net Profit / (Loss) for the period (before tax, exceptional and/or extraordinary items)	15,774	7,797	51,332	12,698	16,153	8,788	53,494	14,092
3	Net Profit / (Loss) for the period before tax (after exceptional and/or extraordinary items)	15,774	7,797	51,332	12,698	16,153	8,788	53,494	14,092
4	Net Profit / (Loss) for the period after tax (after exceptional and/or extraordinary items)	13,200	5,259	41,767	9,870	14,984	6,185	45,011	10,965
5	Total Comprehensive Income for the period [Comprising Profit / (Loss) for the period (after tax) and Other Comprehensive Income (after tax)]	1,10,023	(38,013)	2,39,411	(36,431)	1,11,812	(37,090)	2,42,655	(35,339)
6	Equity Share Capital	7,970	7,970	7,970	7,970	7,970	7,970	7,970	7,970
7	Earnings Per Share (of ₹ 2/- each) (for continuing and discontinued operations)								
	1. Basic (in ₹):	3.31	1.32	10.48	2.48	3.76	1.55	11.30	2.75
	2. Diluted (in ₹):	3.31	1.32	10.48	2.48	3.76	1.55	11.30	2.75

Note:

The above is an extract of the detailed format of Quarterly Financial Results filed with the Stock Exchanges under Regulation 33 of the SEBI (Listing and Other Disclosure Requirements) Regulations, 2015. The full format of the Quarterly Financial Results are available on the Stock Exchange websites (<http://www.nseindia.com> and <http://www.bseindia.com>) and on Company's website (<http://www.gsfclimited.com>).

Date: 27 May, 2021  
Place: Gandhinagar

For Gujarat State Fertilizers & Chemicals Ltd.  
MUKESH PURI  
Managing Director



# GUJARAT STATE FERTILIZERS & CHEMICALS LIMITED

Regd. Office : PO : Fertilizernagar - 391750, Dist : Vadodara, Gujarat, India  
 CIN No. L99999GJ1962PLC001121 Tel : (0265) 2242451 / 651 / 751

Email : ho@gsfcltd.com Web : www.gsfclimited.com

## Extract of Standalone & Consolidated Unaudited Financial Results for the quarter and nine months ended 31<sup>st</sup> December, 2020

(₹ in Lakhs)

Sr. No.	Particulars	Standalone			Consolidated		
		Quarter ended	Quarter ended	9 Month ended	Quarter ended	Quarter ended	9 Month ended
		31-Dec-20	31-Dec-19	31-Dec-20	31-Dec-20	31-Dec-19	31-Dec-20
1	Total income from operations	208,647	171,694	577,180	214,614	180,737	589,365
2	Net Profit / (Loss) for the period (before tax, exceptional and/or extraordinary items)	9,961	(9,776)	35,558	11,535	(8,000)	37,341
3	Net Profit / (Loss) for the period before tax (after exceptional and/or extraordinary items)	9,961	(9,776)	35,558	11,535	(8,000)	37,341
4	Net Profit / (Loss) for the period after tax (after exceptional and/or extraordinary items)	8,303	(7,313)	28,567	9,725	(5,629)	30,027
5	Total Comprehensive Income for the period [Comprising Profit/(Loss) for the period (after tax) and Other Comprehensive Income (after tax)]	45,568	7,668	129,383	46,990	9,352	130,843
6	Equity Share Capital	7,970	7,970	7,970	7,970	7,970	7,970
7	Earnings Per Share (of ₹ 2/- each) (for continuing and discontinued operations)						
	1. Basic (in ₹):	2.08	(1.84)	7.17	2.45	(1.41)	7.54
	2. Diluted (in ₹):	2.08	(1.84)	7.17	2.45	(1.41)	7.54

## Notes:

- The above is an extract of the detailed format of Quarterly Financial Results filed with the Stock Exchanges under Regulation 33 of the SEBI (Listing and Other Disclosure Requirements) Regulations, 2015. The full format of the Quarterly Financial Results are available on the Stock Exchange websites (<http://www.nseindia.com> and <http://www.bseindia.com>) and on Company's website (<http://www.gsfclimited.com>)
- The statutory Auditors of the Company have conducted a 'limited review' of the results for the quarter ended on 31<sup>st</sup> December, 2020.

Date: 2<sup>nd</sup> February 2021

Place: Gandhinagar

For Gujarat State Fertilizers &amp; Chemicals Ltd

MUKESH PURI

Managing Director

62015

45131

**GUJARAT STATE FERTILIZERS & CHEMICALS LIMITED**  
 Regd. Office : PO : Fertilizernagar - 391750, Dist : Vadodara, Gujarat, India  
 CIN No. L99999GJ1962PLC001121 Tel : (0265) 2242451 / 651 / 751  
 Email : ho@gsfcltd.com Web : www.gsfclimited.com

**Extract of Standalone & Consolidated Unaudited Financial Results for the quarter and nine months ended 31<sup>st</sup> December, 2020**

Sr. No.	Particulars	Standalone			Consolidated		
		Quarter ended	Quarter ended	9 Month ended	Quarter ended	Quarter ended	9 Month ended
		31-Dec-20	31-Dec-19	31-Dec-20	31-Dec-20	31-Dec-19	31-Dec-20
1	Total income from operations	208,647	171,694	577,180	214,614	180,737	589,365
2	Net Profit / (Loss) for the period (before tax, exceptional and/or extraordinary items)	9,961	(9,776)	35,558	11,535	(8,000)	37,341
3	Net Profit / (Loss) for the period before tax (after exceptional and/or extraordinary items)	9,961	(9,776)	35,558	11,535	(8,000)	37,341
4	Net Profit / (Loss) for the period after tax (after exceptional and/or extraordinary items)	8,303	(7,313)	28,567	9,725	(5,629)	30,027
5	Total Comprehensive Income for the period [Comprising Profit/ (Loss) for the period (after tax) and Other Comprehensive Income (after tax)]	45,566	7,668	129,383	46,990	9,352	130,843
6	Equity Share Capital	7,970	7,970	7,970	7,970	7,970	7,970
7	Earnings Per Share (of ₹ 2/- each) (for continuing and discontinued operations)						
	1. Basic (In ₹):	2.08	(1.84)	7.17	2.45	(1.41)	7.54
	2. Diluted (In ₹):	2.08	(1.84)	7.17	2.45	(1.41)	7.54

**Notes:**  
 1 The above is an extract of the detailed format of Quarterly Financial Results filed with the Stock Exchanges under Regulation 33 of the SEBI (Listing and Other Disclosure Requirements) Regulations, 2015. The full format of the Quarterly Financial Results are available on the Stock Exchange websites (<http://www.nseindia.com> and <http://www.bseindia.com>) and on Company's website (<http://www.gsfclimited.com>)  
 2 The statutory Auditors of the Company have conducted a 'limited review' of the results for the quarter ended on 31<sup>st</sup> December, 2020.

Date: 2<sup>nd</sup> February 2021  
 Place: Gandhinagar

For Gujarat State Fertilizers & Chemicals Ltd  
**MUKESH PURI**  
 Managing Director





# GUJARAT STATE FERTILIZERS & CHEMICALS LIMITED

Regd. Office: PO: Fertilizernagar-391750, Dist: Vadodara, Gujarat, India CIN No. L99999GJ1962PLC001121  
Tel: (0265) 2242451/651/751 Email: ho@gstfhd.com Web: www.gstfclimited.com

**Fertilizer Sales**  
Volume grew  
by 10%

**EPS grew**  
by  
**205%**

**EBIDT**  
grew by  
**99%**

**PBT**  
grew by  
**246%**

**PAT**  
grew by  
**205%**

## EXTRACT OF STANDALONE & CONSOLIDATED UNAUDITED FINANCIAL RESULTS FOR THE QUARTER AND HALF YEAR ENDED 30<sup>th</sup> SEPTEMBER, 2020

(₹ in Lakhs)

Sl. No.	Particulars	Standalone			Consolidated		
		Quarter ended	Quarter ended	Half Year ended	Quarter ended	Quarter ended	Half Year ended
1.	Total Income from operations	30-09-2020 207,151	30-09-2019 235,040	30-09-2020 368,533	30-09-2020 211,093	30-09-2019 240,666	30-09-2020 374,751
2.	Net Profit / (Loss) for the period (before tax, exceptional and/or extraordinary items)	21,643	6,263	25,597	22,006	7,096	25,806
3.	Net Profit / (Loss) for the period before tax (after exceptional and/or extraordinary items)	21,643	6,263	25,597	22,006	7,096	25,806
4.	Net Profit / (Loss) for the period after tax (after exceptional and/or extraordinary items)	17,083	5,592	20,264	17,275	6,227	20,302
5.	Total Comprehensive Income for the period (comprising Profit/(Loss) for the period (after tax) and Other Comprehensive Income (after tax))	26,460	(3,005)	83,815	26,652	(2,370)	83,853
6.	Equity Share Capital	7,970	7,970	7,970	7,970	7,970	7,970
7.	Earnings Per Share (of ₹ 2/- each) (for continuing and discontinued operations) 1. Basic (in ₹) 2. Diluted (in ₹)	4.29 4.29	1.40 1.40	5.09 5.09	4.33 4.33	1.56 1.56	5.09 5.09

Notes:

1. The above is an extract of the detailed format of Quarterly Financial Results filed with the Stock Exchanges under Regulation 33 of the SEBI (Listing and Other Disclosure Requirements) Regulations, 2015. The full format of the Quarterly Financial Results are available on the Stock Exchanges websites (<http://www.nseindia.com> and <http://www.sseindia.com>) and on Company's website (<http://gstfclimited.com>)  
2. The statutory Auditors of the Company have conducted a "limited review" of the results for the quarter ended on 30th September, 2020.

Date: 3<sup>rd</sup> November 2020  
Place: Vadodara

For Gujarat State Fertilizers & Chemicals Ltd.  
ARVIND AGARWAL  
Chairman & Managing Director



# GUJARAT STATE FERTILIZERS & CHEMICALS LIMITED

Regd. Office: PO: Fertilizernagar-391750, Dist: Vadodara, Gujarat, India CIN No. L99999GJ1962P LC001121  
Tel: (0265) 2242451/651/751 Email: ho@gstfcltd.com Web: www.gstfclimited.com

Fertilizer Sales  
Volume grew  
by 10%

EPS grew  
by  
205%

EBIDT  
grew by  
99%

PBT  
grew by  
246%

PAT  
grew by  
205%

## EXTRACT OF STANDALONE & CONSOLIDATED UNAUDITED FINANCIAL RESULTS FOR THE QUARTER AND HALF YEAR ENDED 30<sup>th</sup> SEPTEMBER, 2020

(₹ in Lakhs)

Sl. No.	Particulars	Standalone			Consolidated		
		Quarter ended	Quarter ended	Half Year ended	Quarter ended	Quarter ended	Half Year ended
1.	Total Income from operations	207,151	235,040	368,533	211,093	240,666	374,751
2.	Net Profit / (Loss) for the period (before tax, exceptional and/or extraordinary items)	21,643	6,263	25,597	22,006	7,096	25,806
3.	Net Profit / (Loss) for the period before tax (after exceptional and/or extraordinary items)	21,643	6,263	25,597	22,006	7,096	25,806
4.	Net Profit / (Loss) for the period after tax (after exceptional and/or extraordinary items)	17,083	5,592	20,264	17,275	6,227	20,302
5.	Total Comprehensive Income for the period [comprising Profit/(Loss) for the period (after tax) and Other Comprehensive Income (after tax)]	26,460	(3,005)	83,815	26,652	(2,370)	83,853
6.	Equity Share Capital	7,970	7,970	7,970	7,970	7,970	7,970
7.	Earnings Per Share (of ₹ 2/- each) (for continuing and discontinued operations)						
	1. Basic (in ₹)	4.29	1.40	5.09	4.33	1.56	5.09
	2. Diluted (in ₹)	4.29	1.40	5.09	4.33	1.56	5.09

**Notes:**

- The above is an extract of the detailed format of Quarterly Financial Results filed with the Stock Exchanges under Regulation 33 of the SEBI (Listing and Other Disclosures Requirements) Regulations, 2015. The full format of the Quarterly Financial Results are available on the Stock Exchanges websites (<http://www.nseindia.com> and <http://bseindia.com>) and on Company's website (<http://gstfclimited.com>).
- The statutory Auditors of the Company have conducted a limited review of the results for the quarter ended on 30th September, 2020.

Date: 3<sup>rd</sup> November, 2020

Place: Vadodara

For Gujarat State Fertilizers & Chemicals Ltd.

ARVIND AGARWAL

Chairman & Managing Director



## GUJARAT STATE FERTILIZERS & CHEMICALS LIMITED

Regd. Office : PO : Fertilizernagar - 391750, Dist : Vadodara, Gujarat, India  
 GIN No. L99999GJ1962PLC001121 Tel : (0265) 2242451 / 651 / 751

Email : ho@gsfcltd.com Web : www.gsfclimited.com

### Extract Of Standalone & Consolidated Unaudited Financial Results For the Quarter ended 30<sup>th</sup> June, 2020

(₹ in Lakhs)

Sr. No.	Particulars	Standalone		Consolidated	
		Quarter ended		Quarter ended	
		30-06-2020	30-06-2019	30-06-2020	30-06-2019
1	Total income from operations	1,61,382	1,70,770	1,63,658	1,72,109
2	Net Profit / (Loss) for the period (before tax, exceptional and/or extraordinary items)	3,954	8,414	3,800	6,208
3	Net Profit / (Loss) for the period before tax (after exceptional and/or extraordinary items)	3,954	8,414	3,800	6,208
4	Net Profit / (Loss) for the period after tax (after exceptional and/or extraordinary items)	3,181	6,333	3,027	4,182
5	Total Comprehensive Income for the period [Comprising Profit/(Loss) for the period (after tax) and Other Comprehensive Income (after tax)]	57,355	(3,079)	57,201	(5,231)
6	Equity Share Capital	7,970	7,970	7,970	7,970
7	Earnings Per Share (of ₹ 2/- each) (for continuing and discontinued operations)				
	1. Basic (in ₹) :	0.80	1.59	0.76	1.05
	2. Diluted (in ₹) :	0.80	1.59	0.76	1.05

**Notes:**

- The above is an extract of the detailed format of Quarterly Financial Results filed with the Stock Exchanges under Regulation 33 of the SEBI (Listing and Other Disclosure Requirements) Regulations, 2015. The full format of the Quarterly Financial Results are available on the Stock Exchange websites (<http://www.nseindia.com> and <http://www.bseindia.com>) and on Company's website (<http://www.gsfclimited.com>)
- The statutory Auditors of the Company have conducted a 'limited review' of the results for the quarter ended on 30<sup>th</sup> June, 2020.

Date: 12<sup>th</sup> August, 2020  
 Place: Vadodara

For Gujarat State Fertilizers & Chemicals Ltd.  
 Arvind Agarwal  
 Chairman & Managing Director



## GUJARAT STATE FERTILIZERS & CHEMICALS LIMITED

Regd. Office : PO : Fertilizernagar - 391750, Dist : Vadodara, Gujarat, India

CIN No. L99999GJ1962PLC001121 Tel : (0265) 2242451 / 651 / 751

Email : ho@gsfcltd.com Web : www.gsfclimited.com

### Extract Of Standalone & Consolidated Unaudited Financial Results For the Quarter ended 30<sup>th</sup> June, 2020

(₹ in Lakhs)

Sr. No.	Particulars	Standalone		Consolidated	
		Quarter ended		Quarter ended	
		30-06-2020	30-06-2019	30-06-2020	30-06-2019
1	Total income from operations	1,61,382	1,70,770	1,63,658	1,72,109
2	Net Profit / (Loss) for the period (before tax, exceptional and/or extraordinary items)	3,954	8,414	3,800	6,208
3	Net Profit / (Loss) for the period before tax (after exceptional and/or extraordinary items)	3,954	8,414	3,800	6,208
4	Net Profit / (Loss) for the period after tax (after exceptional and/or extraordinary items)	3,181	6,333	3,027	4,182
5	Total Comprehensive Income for the period [Comprising Profit/(Loss) for the period (after tax) and Other Comprehensive Income (after tax)]	57,355	(3,079)	57,201	(5,231)
6	Equity Share Capital	7,970	7,970	7,970	7,970
7	Earnings Per Share (of ₹ 2/- each) (for continuing and discontinued operations)				
	1. Basic (in ₹) :	0.80	1.59	0.76	1.05
	2. Diluted (in ₹) :	0.80	1.59	0.76	1.05

#### Notes:

- The above is an extract of the detailed format of Quarterly Financial Results filed with the Stock Exchanges under Regulation 33 of the SEBI (Listing and Other Disclosure Requirements) Regulations, 2015. The full format of the Quarterly Financial Results are available on the Stock Exchange websites (<http://www.nseindia.com> and <http://www.bseindia.com>) and on Company's website (<http://www.gsfclimited.com>)
- The statutory Auditors of the Company have conducted a 'limited review' of the results for the quarter ended on 30<sup>th</sup> June, 2020.

For Gujarat State Fertilizers & Chemicals Ltd.

Arvind Agarwal

Chairman & Managing Director

Date: 12<sup>th</sup> August, 2020


Place: Vadodara



## GUJARAT STATE FERTILIZERS & CHEMICALS LIMITED

Regd. Office :  
PO : Fertilizernagar - 391750,  
Dist : Vadodara, Gujarat, India  
CIN No. L999996J1962PLC001121  
Tel : (0265) 2242451/651/751

Email : ho@gsfcltd.com  
Web : www.gsfclimited.com



### EXTRACT OF STANDALONE & CONSOLIDATED AUDITED FINANCIAL RESULTS FOR THE QUARTER / YEAR ENDED 31<sup>ST</sup> MARCH, 2020

(Rs. in Lakhs)

Sr. No.	Particulars	Standalone				Consolidated			
		Quarter ended	Quarter ended	Year ended	Year ended	Quarter ended	Quarter ended	Year ended	Year ended
		31.03.2020	31.03.2019	31.03.2020	31.03.2019	31.03.2020	31.03.2019	31.03.2020	31.03.2019
1	Total income from operations	184,578	2,13,842	762,082	8,57,454	186,286	1,98,608	779,798	8,49,067
2	Net Profit / (Loss) for the period (before tax, exceptional and/or extraordinary items)	7,797	13,202	12,698	66,542	8,788	13,222	14,092	66,895
3	Net Profit / (Loss) for the period before tax (after exceptional and/or extraordinary items)	7,797	13,202	12,698	66,542	8,788	13,222	14,092	66,895
4	Net Profit / (Loss) for the period after tax (after exceptional and/or extraordinary items)	5,259	9,976	9,870	49,369	6,185	9,791	10,965	49,313
5	Total Comprehensive Income for the period (Comprising Profit/(Loss) for the period (after tax) and Other Comprehensive Income (after tax))	(38,013)	2,207	(36,431)	11,159	(37,090)	2,024	(35,339)	11,105
6	Equity Share Capital	7,970	7,970	7,970	7,970	7,970	7,970	7,970	7,970
7	Earnings Per Share (of ₹ 2/- each) (for continuing and discontinued operations)								
	1. Basic (in ₹)	1.32	2.50	2.48	12.39	1.55	2.46	2.75	12.38
	2. Diluted (in ₹)	1.32	2.50	2.48	12.39	1.55	2.46	2.75	12.38

Notes:

(1) The above is an extract of the detailed format of Quarterly Financial Results filed with the Stock Exchanges under Regulation 33 of the SEBI (Listing and Other Disclosure Requirements) Regulations, 2015. The full format of the Quarterly Financial Results are available on the Stock Exchange websites (<http://www.nseindia.com> and <http://www.bseindia.com>) and on Company's website (<http://www.gsfclimited.com>)

Date: 18<sup>th</sup> June, 2020  
Place: Vadodara


For Gujarat State Fertilizers & Chemicals Ltd.  
Arvind Agarwal  
Chairman & Managing Director



## GUJARAT STATE FERTILIZERS & CHEMICALS LIMITED

**Regd. Office :**  
**PO : Fertilizernagar - 391750,**  
**Dist : Vadodara, Gujarat, India**  
**CIN No. L99999GJ1962PLC001121**  
**Tel : (0265) 2242451/651/751**

**Email : ho@gsfcltd.com**  
**Web : www.gsfclimited.com**



### EXTRACT OF STANDALONE & CONSOLIDATED AUDITED FINANCIAL RESULTS FOR THE QUARTER / YEAR ENDED 31<sup>ST</sup> MARCH, 2020

(Rs. in Lakhs)


Sr. No.	Particulars	Standalone				Consolidated			
		Quarter ended	Quarter ended	Year ended	Year ended	Quarter ended	Quarter ended	Year ended	Year ended
		31.03.2020	31.03.2019	31.03.2020	31.03.2019	31.03.2020	31.03.2019	31.03.2020	31.03.2019
1	Total income from operations	184,578	2,13,842	762,082	8,57,454	186,286	1,98,608	779,798	8,49,067
2	Net Profit / (Loss) for the period (before tax, exceptional and/or extraordinary items)	7,797	13,202	12,698	66,542	8,788	13,222	14,092	66,895
3	Net Profit / (Loss) for the period before tax (after exceptional and/or extraordinary items)	7,797	13,202	12,698	66,542	8,788	13,222	14,092	66,895
4	Net Profit / (Loss) for the period after tax (after exceptional and/or extraordinary items)	5,259	9,976	9,870	49,369	6,185	9,791	10,965	49,313
5	Total Comprehensive Income for the period [Comprising Profit/(Loss) for the period (after tax) and Other Comprehensive Income (after tax)]	(38,013)	2,207	(36,431)	11,159	(37,090)	2,024	(35,339)	11,105
6	Equity Share Capital	7,970	7,970	7,970	7,970	7,970	7,970	7,970	7,970
7	Earnings Per Share (of ₹ 2/- each) (for continuing and discontinued operations)								
	1. Basic (in ₹):	1.32	2.50	2.48	12.39	1.55	2.46	2.75	12.38
	2. Diluted (in ₹):	1.32	2.50	2.48	12.39	1.55	2.46	2.75	12.38

**Notes:**

(1) The above is an extract of the detailed format of Quarterly Financial Results filed with the Stock Exchanges under Regulation 33 of the SEBI (Listing and Other Disclosure Requirements) Regulations, 2015. The full format of the Quarterly Financial Results are available on the Stock Exchange websites (<http://www.nseindia.com> and <http://www.bseindia.com>) and on Company's website (<http://www.gsfclimited.com>)

Date: 18<sup>th</sup> June, 2020  
 Place: Vadodara


For Gujarat State Fertilizers & Chemicals Ltd.  
 Arvind Agarwal  
 Chairman & Managing Director



**GUJARAT STATE FERTILIZERS & CHEMICALS LIMITED**

Regd. Office :  
PO : Fertilizernagar - 391750,  
Dist : Vadodara, Gujarat, India  
CIN No. L99999GJ1962PLC001121  
Tel : (0265) 2242451/651/751

Email : ho@gsfcltd.com  
Web : www.gsfclimited.com



**EXTRACT OF STANDALONE & CONSOLIDATED AUDITED FINANCIAL RESULTS FOR THE QUARTER / YEAR ENDED 31<sup>ST</sup> MARCH, 2020** (Rs. in Lakhs)

Sr. No.	Particulars	Standalone				Consolidated			
		Quarter ended	Quarter ended	Year ended	Year ended	Quarter ended	Quarter ended	Year ended	Year ended
		31.03.2020	31.03.2019	31.03.2020	31.03.2019	31.03.2020	31.03.2019	31.03.2020	31.03.2019
1	Total income from operations	184,578	2,13,842	762,082	8,57,454	186,286	1,98,608	779,798	8,49,067
2	Net Profit / (Loss) for the period (before tax, exceptional and/or extraordinary items)	7,797	13,202	12,698	66,542	8,788	13,222	14,092	66,895
3	Net Profit / (Loss) for the period before tax (after exceptional and/or extraordinary items)	7,797	13,202	12,698	66,542	8,788	13,222	14,092	66,895
4	Net Profit / (Loss) for the period after tax (after exceptional and/or extraordinary items)	5,259	9,976	9,870	49,369	6,185	9,791	10,965	49,313
5	Total Comprehensive Income for the period [Comprising Profit/(Loss) for the period (after tax) and Other Comprehensive Income (after tax)]	(38,013)	2,207	(36,431)	11,159	(37,090)	2,024	(35,339)	11,105
6	Equity Share Capital	7,970	7,970	7,970	7,970	7,970	7,970	7,970	7,970
7	Earnings Per Share (of ₹ 2/- each) (for continuing and discontinued operations)								
	1. Basic (in ₹)	1.32	2.50	2.48	12.39	1.55	2.46	2.75	12.38
	2. Diluted (in ₹)	1.32	2.50	2.48	12.39	1.55	2.46	2.75	12.38

**Notes:**  
(1) The above is an extract of the detailed format of Quarterly Financial Results filed with the Stock Exchanges under Regulation 33 of the SEBI (Listing and Other Disclosure Requirements) Regulations, 2015. The full format of the Quarterly Financial Results are available on the Stock Exchange websites (<http://www.nseindia.com> and <http://www.bseindia.com>) and on Company's website (<http://www.gsfclimited.com>)

Date: 18<sup>th</sup> June, 2020  
Place: Vadodara

For Gujarat State Fertilizers & Chemicals Ltd.  
Arvind Agarwal  
Chairman & Managing Director



## GUJARAT STATE FERTILIZERS & CHEMICALS LIMITED

P.O. FERTILIZERNAGAR, DIST. VADODARA - 391750

Regd. Office: PO: Fertilizernagar-391750, Dist: Vadodara, Gujarat, India CIN No. L99999GJ1962PLC001121

Tel: (0265) 2242451/651/751 Email: ho@gsfcltd.com Web: www.gsfclimited.com

Extract of Standalone & Consolidated Unaudited Financial Results for the Quarter and Nine months ended 31<sup>st</sup> December, 2019

(₹ in lakhs)

Sr. No.	Particulars	Standalone			Consolidated		
		Quarter ended	Quarter ended	9 Months ended	Quarter ended	Quarter ended	9 Months ended
		31-12-2019	31-12-2018	31-12-2019	31-12-2019	31-12-2018	31-12-2019
1	Total income from operations	1,71,694	1,99,393	5,77,504	1,80,737	2,03,658	5,93,512
2	Net Profit / (Loss) for the period (before tax, exceptional and/or extraordinary items)	(9,776)	13,051	4,901	(8,000)	13,027	5,304
3	Net Profit / (Loss) for the period before tax (after exceptional and/or extraordinary items)	(9,776)	13,051	4,901	(8,000)	13,027	5,304
4	Net Profit / (Loss) for the period after tax (after exceptional and/or extraordinary items)	(7,313)	9,894	4,611	(5,629)	9,790	4,780
5	Total Comprehensive Income for the period [Comprising Profit/(Loss) for the period (after tax) and Other Comprehensive Income (after tax)]	7,668	8,387	1,582	9,352	8,284	1,751
6	Equity Share Capital	7,970	7,970	7,970	7,970	7,970	7,970
7	Earnings Per Share (of ₹ 2/- each) (for continuing and discontinued operations)						
	1. Basic (in ₹):	(1.84)	2.48	1.16	(1.41)	2.46	1.20
	2. Diluted (in ₹):	(1.84)	2.48	1.16	(1.41)	2.46	1.20

**Notes:**

- The above is an extract of the detailed format of Quarterly Financial Results filed with the Stock Exchanges under Regulation 33 of the SEBI (Listing and Other Disclosure Requirements) Regulations, 2015. The full format of the Quarterly Financial Results are available on the Stock Exchange websites (<http://www.nseindia.com> and <http://www.bseindia.com>) and on Company's website (<http://www.gsfclimited.com>)
- The statutory Auditors of the Company have conducted a 'limited review' of the results for the quarter ended on 31<sup>st</sup> December, 2019.
- Employee cost for the quarter ended on 31<sup>st</sup> December, 2019 includes provision of Rs. 100 Crores for wage revision of all units of the company, out of which Rs. 28.52 Crores pertains to Q3'2019-20, Rs. 77.03 Crores pertains to 9M'2019-20 and Rs. 22.97 Crores pertains to previous periods.
- The sales decreased in Q3'2019-20 as compared to Q3'2018-19 due to lower sales prices of the products, though the sales quantity remained constant for the respective quarters.

Date: 30<sup>th</sup> January, 2020  
Place: Ahmedabad

Arvind Agarwal  
Chairman & Managing Director



# GUJARAT STATE FERTILIZERS & CHEMICALS LIMITED

P.O. FERTILIZERNAGAR, DIST. VADODARA - 391750

Regd. Office: PO: Fertilizernagar-391750, Dist: Vadodara, Gujarat, India CIN No. L99999GJ1962PLC001121

Tel: (0265) 2242451/651/751 Email: ho@gsfcltd.com Web: www.gsfclimited.com

Extract of Standalone & Consolidated Unaudited Financial Results for the Quarter and Nine months ended 31<sup>st</sup> December, 2019

Sr. No.	Particulars	Standalone			Consolidated		
		Quarter ended	Quarter ended	9 Months ended	Quarter ended	Quarter ended	9 Months ended
		31-12-2019	31-12-2018	31-12-2019	31-12-2019	31-12-2018	31-12-2019
1	Total income from operations	1,71,694	1,99,393	5,77,504	1,80,737	2,03,658	5,93,512
2	Net Profit / (Loss) for the period (before tax, exceptional and/or extraordinary items)	(9,776)	13,051	4,901	(8,000)	13,027	5,304
3	Net Profit / (Loss) for the period before tax (after exceptional and/or extraordinary items)	(9,776)	13,051	4,901	(8,000)	13,027	5,304
4	Net Profit / (Loss) for the period after tax (after exceptional and/or extraordinary items)	(7,313)	9,894	4,611	(5,629)	9,790	4,780
5	Total Comprehensive Income for the period [Comprising Profit/(Loss) for the period (after tax) and Other Comprehensive Income (after tax)]	7,668	8,387	1,582	9,352	8,284	1,751
6	Equity Share Capital	7,970	7,970	7,970	7,970	7,970	7,970
7	Earnings Per Share (of ₹ 2/- each) (for continuing and discontinued operations)						
	1. Basic (in ₹):	(1.84)	2.48	1.16	(1.41)	2.46	1.20
	2. Diluted (in ₹):	(1.84)	2.48	1.16	(1.41)	2.46	1.20

**Notes:**

- The above is an extract of the detailed format of Quarterly Financial Results filed with the Stock Exchanges under Regulation 33 of the SEBI (Listing and Other Disclosure Requirements) Regulations, 2015. The full format of the Quarterly Financial Results are available on the Stock Exchange websites (<http://www.nseindia.com> and <http://www.bseindia.com>) and on Company's website (<http://www.gsfclimited.com>)
- The statutory Auditors of the Company have conducted a 'limited review' of the results for the quarter ended on 31<sup>st</sup> December, 2019.
- Employee cost for the quarter ended on 31<sup>st</sup> December, 2019 includes provision of Rs. 100 Crores for wage revision of all units of the company, out of which Rs. 28.52 Crores pertains to Q3'2019-20, Rs. 77.03 Crores pertains to 9M'2019-20 and Rs. 22.97 Crores pertains to previous periods.
- The sales decreased in Q3'2019-20 as compared to Q3'2018-19 due to lower sales prices of the products, though the sales quantity remained constant for the respective quarters.

Date: 30<sup>th</sup> January, 2020  
Place: Ahmedabad

Arvind Agarwal  
Chairman & Managing Director



## GUJARAT STATE FERTILIZERS & CHEMICALS LIMITED

Regd. Office: PO: Fertilizernagar-391750, Dist: Vadodara, Gujarat, India  
CIN No. L99999GJ1962PLC001121 Tel: (0265) 2242451/651/751

Email: ho@gsfcltd.com Web: www.gsfclimited.com

### Extract of Standalone & Consolidated Unaudited Financial Results for the quarter and half year ended 30<sup>th</sup> September, 2019

(₹ in Lakhs)

Sr. No.	Particulars	Standalone			Consolidated		
		Quarter ended	Quarter ended	Half year ended	Quarter ended	Quarter ended	Half year ended
		30-Sep-19	30-Sep-18	30-Sep-19	30-Sep-19	30-Sep-18	30-Sep-19
1	Total income from operations	235,040	2,67,187	405,810	240,666	2,70,529	412,775
2	Net Profit / (Loss) for the period (before Tax, exceptional and / or extraordinary items)	6,263	31,174	14,677	7,096	31,538	13,304
3	Net Profit / (Loss) for the period before tax (after exceptional and / or extraordinary items)	6,263	31,174	14,677	7,096	31,538	13,304
4	Net Profit / (Loss) for the period after tax (after exceptional and / or extraordinary items)	5,592	22,425	11,924	6,227	22,722	10,409
5	Total Comprehensive Income for the period (Comprising Profit / (Loss) for the period (after tax) and Other Comprehensive Income (after tax))	(3,005)	(5,210)	(6,085)	(2,370)	(4,913)	(7,601)
6	Equity Share Capital	7,970	7,970	7,970	7,970	7,970	7,970
7	Earnings Per Share (of ₹ 2/- each) for continuing and discontinued operations)						
	1. Basic (in ₹)	1.40	5.63	2.99	1.56	5.70	2.61
	2. Diluted (in ₹)	1.40	5.63	2.99	1.56	5.70	2.61

**Notes:**

- (1) The above is an extract of the detailed format of Quarterly Financial Results filed with the Stock Exchanges under Regulation 33 of the SEBI (Listing and Other Disclosure Requirements) Regulations, 2015. The full format of the Quarterly Financial Results are available on the Stock Exchange websites (<http://www.nseindia.com> and <http://www.bseindia.com>) and on Company's website (<http://www.gsfclimited.com>)
- (2) The statutory Auditors of the Company have conducted a 'limited review' of the results for the quarter ended on 30<sup>th</sup> September, 2019.

Date: 24<sup>th</sup> October, 2019

Place: Gandhinagar

For Gujarat State Fertilizers & Chemicals Ltd.  
SUJIT GULATI  
Managing Director

05

FRIDAY, 25•10•2019

SANDESH

VADODARA



## GUJARAT STATE FERTILIZERS & CHEMICALS LIMITED

Regd. Office: PO: Fertilizernagar-391750, Dist: Vadodara, Gujarat, India  
CIN No. L99999GJ1962PLC001121 Tel: (0265) 2242451/651/751

Email: ho@gstcltd.com Web: www.gstclimited.com

### Extract of Standalone & Consolidated Unaudited Financial Results for the quarter and half year ended 30<sup>th</sup> September, 2019

Sr. No.	Particulars	Standalone			Consolidated		
		Quarter ended	Quarter ended	Half year ended	Quarter ended	Quarter ended	Half year ended
		30-Sep-19	30-Sep-18	30-Sep-19	30-Sep-19	30-Sep-18	30-Sep-19
1	Total income from operations	235,040	2,67,187	405,810	240,666	2,70,529	412,775
2	Net Profit / (Loss) for the period (before Tax, exceptional and / or extraordinary items)	6,263	31,174	14,677	7,096	31,538	13,304
3	Net Profit / (Loss) for the period before tax (after exceptional and / or extraordinary items)	6,263	31,174	14,677	7,096	31,538	13,304
4	Net Profit / (Loss) for the period after tax (after exceptional and / or extraordinary items)	5,592	22,425	11,924	6,227	22,722	10,409
5	Total Comprehensive Income for the period (Comprising Profit / (Loss) for the period (after tax) and Other Comprehensive Income (after tax))	(3,005)	(5,210)	(6,085)	(2,370)	(4,913)	(7,601)
6	Equity Share Capital	7,970	7,970	7,970	7,970	7,970	7,970
7	Earnings Per Share (of ₹ 2/- each) (for continuing and discontinued operations)						
	1. Basic (in ₹)	1.40	5.63	2.99	1.56	5.70	2.61
	2. Diluted (in ₹)	1.40	5.63	2.99	1.56	5.70	2.61

#### Notes:

- (1) The above is an extract of the detailed format of Quarterly Financial Results filed with the Stock Exchanges under Regulation 33 of the SEBI (Listing and Other Disclosure Requirements) Regulations, 2015. The full format of the Quarterly Financial Results are available on the Stock Exchange websites (<http://www.nseindia.com> and <http://www.bseindia.com>) and on Company's website (<http://www.gstclimited.com>)
- (2) The statutory Auditors of the Company have conducted a 'limited review' of the results for the quarter ended on 30<sup>th</sup> September, 2019.

Date: 24<sup>th</sup> October, 2019  
Place: Gandhinagar

For Gujarat State Fertilizers & Chemicals Ltd.  
SUJIT GULATI  
Managing Director



## GUJARAT STATE FERTILIZERS & CHEMICALS LIMITED

Regd. Office: PO: Fertilizernagar-391750, Dist: Vadodara, Gujarat, India  
CIN No. L99999GJ1962PLC001121 Tel: (0265) 2242451/651/751

Email: ho@gsfcltd.com Web: www.gsfclimited.com

### Extract Of Standalone & Consolidated Unaudited Financial Results For the Quarter ended 30<sup>th</sup> June, 2019

Sr. No.	Particulars	₹ in Lakhs			
		Standalone		Consolidated	
		Quarter ended		Quarter ended	
		30-Jun-19	30-Jun-18	30-Jun-19	30-Jun-18
1	Total income from operations				
2	Net Profit / (Loss) for the period (before Tax, exceptional and / or extraordinary items)	170,770	177,032	172,109	176,273
3	Net Profit / (Loss) for the period before tax (after exceptional and / or extraordinary items)	8,414	9,115	6,208	9,109
4	Net Profit / (Loss) for the period after tax (after exceptional and / or extraordinary items)	8,414	9,115	6,208	9,109
5	Total Comprehensive Income for the period [Comprising Profit / (Loss) for the period (after tax) and Other Comprehensive Income (after tax)]	6,333	7,074	4,182	7,011
6	Equity Share Capital	(3,079)	5,775	(5,231)	5,712
7	Earnings Per Share (of ₹ 2/- each) (for continuing and discontinued operations)	7,970	7,970	7,970	7,970
	Basic (in ₹)	1.59	1.78	1.05	1.76
	Diluted (in ₹)	1.59	1.78	1.05	1.76

#### Notes:

- (1) The above is an extract of the detailed format of Quarterly Financial Results filed with the Stock Exchanges under Regulation 33 of the SEBI (Listing and Other Disclosure Requirements) Regulations, 2015. The full format of the Quarterly Financial Results are available on the Stock Exchange websites (<http://www.nseindia.com> and <http://www.bseindia.com>) and on Company's website (<http://www.gsfclimited.com>)
- (2) The statutory Auditors of the Company have conducted a 'limited review' of the results for the quarter ended on 30<sup>th</sup> June, 2019.

Date: 6<sup>th</sup> August, 2019  
Place: Gandhinagar

For Gujarat State Fertilizers & Chemicals Ltd.  
SUJIT GULATI  
Managing Director

બુધવાર, તા. ૭ ઓગસ્ટ, ૨૦૧૯

ગુજરાત સમાચાર (વડોદરા આવૃત્તિ) ૧૩



## GUJARAT STATE FERTILIZERS & CHEMICALS LIMITED

Regd. Office: PO: Fertilizernagar-391750, Dist: Vadodara, Gujarat, India

CIN No. L99999GJ1962PLC001121 Tel: (0265) 2242451/651/751

Email: ho@gsfcltd.com Web: www.gsfclimited.com

### Extract Of Standalone & Consolidated Unaudited Financial Results For the Quarter ended 30<sup>th</sup> June, 2019

(₹ in Lakhs)

Sr. No.	Particulars	Standalone		Consolidated	
		Quarter ended		Quarter ended	
		30-Jun-19	30-Jun-18	30-Jun-19	30-Jun-18
1	Total income from operations	170,770	177,032	172,109	176,273
2	Net Profit / (Loss) for the period (before Tax, exceptional and / or extraordinary items)	8,414	9,115	6,208	9,109
3	Net Profit / (Loss) for the period before tax (after exceptional and / or extraordinary items)	8,414	9,115	6,208	9,109
4	Net Profit / (Loss) for the period after tax (after exceptional and / or extraordinary items)	6,333	7,074	4,182	7,011
5	Total Comprehensive Income for the period [Comprising Profit / (Loss) for the period (after tax) and Other Comprehensive Income (after tax)]	(3,079)	5,775	(5,231)	5,712
6	Equity Share Capital	7,970	7,970	7,970	7,970
7	Earnings Per Share (of ₹ 2/- each) (for continuing and discontinued operations)				
	Basic (in ₹)	1.59	1.78	1.05	1.76
	Diluted (in ₹)	1.59	1.78	1.05	1.76

#### Notes:

- (1) The above is an extract of the detailed format of Quarterly Financial Results filed with the Stock Exchanges under Regulation 33 of the SEBI (Listing and Other Disclosure Requirements) Regulations, 2015. The full format of the Quarterly Financial Results are available on the Stock Exchange websites (<http://www.nseindia.com> and <http://www.bseindia.com>) and on Company's website (<http://www.gsfclimited.com>)
- (2) The statutory Auditors of the Company have conducted a 'limited review' of the results for the quarter ended on 30<sup>th</sup> June, 2019.

Date: 6<sup>th</sup> August, 2019  
Place: Gandhinagar

For Gujarat State Fertilizers & Chemicals Ltd.  
SUJIT GULATI  
Managing Director

THURSDAY, MAY 23, 2019

WWW.FINANCIAREXPRESS.COM

16


FINANCIAL EXPRESS



## GUJARAT STATE FERTILIZERS & CHEMICALS LIMITED

Regd. Office:  
PO: Fertilizernagar-391750,  
Dist. Vadodara, Gujarat, India  
CIN No. L99999GJ1962PLC001121  
Tel: (0265) 2242451/651/751

Email: ho@gsfcltd.com  
Web: www.gsfclimited.com



### EXTRACT OF STANDALONE & CONSOLIDATED AUDITED FINANCIAL RESULTS FOR THE QUARTER / YEAR ENDED 31<sup>ST</sup> MARCH, 2019

(₹ in Lakhs)

Sr. No.	Particulars	Standalone				Consolidated	
		Quarter ended		Year ended		Year ended	
		31/03/2019	31/03/2018	31/03/2019	31/03/2018	31/03/2019	31/03/2018
1	Total income from operations	213842	205526	857454	630927	849067	630457
2	Net Profit / (Loss) for the period (before Tax, exceptional and / or extraordinary items)	13202	21442	66542	49079	66895	49292
3	Net Profit / (Loss) for the period before tax (after exceptional and / or extraordinary items)	13202	21442	66542	49079	66895	49292
4	Net Profit / (Loss) for the period after tax (after exceptional and / or extraordinary items)	9976	15641	49369	47573	49313	47371
5	Total Comprehensive Income for the period (Comprising Profit / (Loss) for the period (after tax) and Other Comprehensive Income (after tax))	2,207	(39,786)	11159	79230	11105	79028
6	Equity Share Capital	7970	7970	7970	7970	7970	7970
7	Reserves (excluding revaluation reserve) as shown in the audited balance sheet of the accounting year 2018-19 & 2017-18			718814	718225	724098	722371
8	Earnings Per Share (of ₹ 2/- each) (for continuing and discontinued operations)						
	Basic (in ₹)	2.50	3.93	12.39	11.94	12.38	11.89
	Diluted (in ₹)	2.50	3.93	12.39	11.94	12.38	11.89

**Notes:**

- (1) The above is an extract of the detailed format of Quarterly & Yearly Financial Results filed with the Stock Exchanges under Regulation 33 of the SEBI (Listing and Other Disclosure Requirements) Regulations, 2015. The full format of the Quarterly Financial Results are available on the Stock Exchange websites (<http://www.nseindia.com> and <http://www.bseindia.com>) and on Company's website (<http://www.gsfclimited.com>)

Date: 22<sup>nd</sup> May, 2019  
Place: Gandhinagar

For Gujarat State Fertilizers & Chemicals Ltd.  
SUJIT GULATI  
Managing Director

Ahmedabad



## GUJARAT STATE FERTILIZERS & CHEMICALS LIMITED

**Regd. Office:**  
 PO: Fertilizernagar-391750,  
 Dist: Vadodara, Gujarat, India  
 CIN No. L99999GJ1962PLC001121  
 Tel: (0265) 2242451/651/751

**Email:** ho@gsfcltd.com  
**Web:** www.gsfclimited.com



### EXTRACT OF STANDALONE & CONSOLIDATED AUDITED FINANCIAL RESULTS FOR THE QUARTER / YEAR ENDED 31<sup>ST</sup> MARCH, 2019

(₹ in Lakhs)

Sr. No.	Particulars	Standalone				Consolidated	
		Quarter ended		Year ended		Year ended	
		31/03/2019	31/03/2018	31/03/2019	31/03/2018	31/03/2019	31/03/2018
1	Total income from operations	213842	205526	857454	630927	849067	630457
2	Net Profit / (Loss) for the period (before Tax, exceptional and / or extraordinary items)	13202	21442	66542	49079	66895	49292
3	Net Profit / (Loss) for the period before tax (after exceptional and / or extraordinary items)	13202	21442	66542	49079	66895	49292
4	Net Profit / (Loss) for the period after tax (after exceptional and / or extraordinary items)	9976	15641	49369	47573	49313	47371
5	Total Comprehensive Income for the period (Comprising Profit / (Loss) for the period (after tax) and Other Comprehensive Income (after tax))	2,207	(39,786)	11159	79230	11105	79028
6	Equity Share Capital	7970	7970	7970	7970	7970	7970
7	Reserves (excluding revaluation reserve) as shown in the audited balance sheet of the accounting year 2018-19 & 2017-18			718814	718225	724098	722371
8	Earnings Per Share (of ₹ 2/- each) (for continuing and discontinued operations)						
	Basic (in ₹)	2.50	3.93	12.39	11.94	12.38	11.89
	Diluted (in ₹)	2.50	3.93	12.39	11.94	12.38	11.89

**Notes:**

(1) The above is an extract of the detailed format of Quarterly & Yearly Financial Results filed with the Stock Exchanges under Regulation 33 of the SEBI (Listing and Other Disclosure Requirements) Regulations, 2015. The full format of the Quarterly Financial Results are available on the Stock Exchange websites (<http://www.nseindia.com> and <http://www.bseindia.com>) and on Company's website (<http://www.gsfclimited.com>)

Date: 22<sup>nd</sup> May, 2019  
 Place: Gandhinagar

For Gujarat State Fertilizers & Chemicals Ltd.  
 SUJIT GULATI  
 Managing Director



## GUJARAT STATE FERTILIZERS & CHEMICALS LIMITED

P.O. FERTILIZERNAGAR, DIST. VADODARA - 391750

Regd. Office: P.O. Fertilizernagar-391750, Dist: Vadodara, Gujarat, India

CIN No. L99999GJ1962PLC001121 Tel: (0265) 2242451/651/751

Email: ho@gsfcltd.com Web: www.gsfclimited.com

Standalone Unaudited Financial Results for the quarter and nine months ended 31<sup>st</sup> December, 2018

(₹ in lakhs)

No.	Particulars	Quarter ending	Year to date Figures	Quarter ended
		31-12-2018	31-12-2018	31-12-2017
1	Total income from operations	19939	3643612	153745
2	Net Profit / (Loss) for the period (before tax, exceptional and/or extraordinary items)	13051	53340	12297
3	Net Profit / (Loss) for the period before tax (after exceptional and/or extraordinary items)	13051	53340	12297
4	Net Profit / (Loss) for the period after tax (after exceptional and/or extraordinary items)	9894	39393	19957
5	Total Comprehensive Income for the period (Comprising Profit/(Loss) for the period (after tax) and Other Comprehensive Income (after tax))	8387	8952	86305
6	Equity Share Capital	7970	7970	7970
7	Earnings Per Share (of ₹ 2/- each) (for continuing and discontinued operations)			
	a) Basic (in ₹):	2.48	9.89	5.01
	b) Diluted (in ₹):	2.48	9.89	5.01

**Notes:**

- (1) The above is an extract of the detailed format of Quarterly Financial Results filed with the Stock Exchanges under Regulation 33 of the SEBI (Listing and Other Disclosure Requirements) Regulations, 2015. The full format of the Quarterly Financial Results are available on the Stock Exchange websites (<http://www.nseindia.com> and <http://www.bseindia.com>) and on Company's website (<http://www.gsfclimited.com>)
- (2) The statutory Auditors of the Company have conducted a 'limited review' of the results for the quarter ended on 31<sup>st</sup> December, 2018.

Date: 25<sup>th</sup> January, 2019  
Place: Gandhinagar

For Gujarat State Fertilizers & Chemicals Ltd.  
SUJIT GULATI  
Managing Director

# ECONOMY 5



## GUJARAT STATE FERTILIZERS & CHEMICALS LIMITED

P.O. FERTILIZERNAGAR, DIST. VADODARA - 391750  
 Regd. Office: P.O. Fertilizernagar-391750, Dist: Vadodara, Gujarat, India  
 CIN No. L99999GJ1962PLC001121 Tel: (0265) 2242451/651/751  
 Email: ho@gsfcltd.com Web: www.gsfclimited.com

### Standalone Unaudited Financial Results for the quarter and nine months ended 31<sup>st</sup> December, 2018

(₹ in lakhs)

Sr. No.	Particulars	Quarter ending	Year to date Figures	Quarter ended
		31-12-2018	31-12-2018	31-12-2017
1	Total income from operations	199393	643612	153745
2	Net Profit / (Loss) for the period (before tax, exceptional and/or extraordinary items)	13051	53340	12297
3	Net Profit / (Loss) for the period before tax (after exceptional and/or extraordinary items)	13051	53340	12297
4	Net Profit / (Loss) for the period after tax (after exceptional and/or extraordinary items)	9894	39393	19957
5	Total Comprehensive Income for the period (Comprising Profit/(Loss) for the period (after tax) and Other Comprehensive Income (after tax))	8387	8952	86305
6	Equity Share Capital	7970	7970	7970
7	Earnings Per Share (of ₹ 2/- each) (for continuing and discontinued operations)			
	a) Basic (in ₹):	2.48	9.89	5.01
	b) Diluted (in ₹):	2.48	9.89	5.01

**Notes:**

- (1) The above is an extract of the detailed format of Quarterly Financial Results filed with the Stock Exchanges under Regulation 33 of the SEBI (Listing and Other Disclosure Requirements) Regulations, 2015. The full format of the Quarterly Financial Results are available on the Stock Exchange websites (<http://www.nseindia.com> and <http://www.bseindia.com>) and on Company's website (<http://www.gsfclimited.com>)
- (2) The statutory Auditors of the Company have conducted a 'limited review' of the results for the quarter ended on 31<sup>st</sup> December, 2018.

Date: 25<sup>th</sup> January, 2019  
 Place: Gandhinagar

For Gujarat State Fertilizers & Chemicals Ltd.  
 SUJIT GULATI  
 Managing Director



## GUJARAT STATE FERTILIZERS & CHEMICALS LIMITED

Regd. Office: PO: Fertilizernagar-391750, Dist: Vadodara, Gujarat, India  
 CIN No. L99999GJ1962PLC001121 Tel: (0265) 2242451/651/751  
 Email: ho@gsfcltd.com Web: www.gsfclimited.com

### Standalone Unaudited Financial Results for the quarter and half year ended 30<sup>th</sup> September, 2018

(₹ in lakhs)

Sr. No.	Particulars	Quarter ended	Year to date Figures	Quarter ended
		30-09-2018	30-09-2018	30-09-2017
1	Total income from operations			
2	"Net Profit / (Loss) for the period (before tax, exceptional and/or extraordinary items)"	267187	444219	154029
3	"Net Profit / (Loss) for the period before tax (after exceptional and/or extraordinary items)*"	31174	40289	10158
4	"Net Profit / (Loss) for the period after tax (after exceptional and/or extraordinary items)"	22425	29499	7923
5	Total Comprehensive Income for the period (Comprising Profit/(Loss) for the period (after tax) and Other Comprehensive Income (after tax) Equity Share Capital	(5,210)	7970	32607
7	Earnings Per Share ( of ₹ 2/- each) (for continuing and discontinued operations)	7970	7970	7970
	a) Basic (in ₹):	5.63	7.40	1.99
	b) Diluted (in ₹):	5.63	7.40	1.99

#### Notes:

- The above is an extract of the detailed format of Quarterly Financial Results filed with the Stock Exchanges under Regulation 33 of the SEBI (Listing and Other Disclosure Requirements) Regulations, 2015. The full format of the Quarterly Financial Results are available on the Stock Exchange websites (<http://www.nseindia.com> and <http://www.bseindia.com>) and on Company's website (<http://www.gsfclimited.com>)
- The statutory Auditors of the Company have conducted a 'limited review' of the results for the quarter ended on 30th September, 2018.

Date: 2<sup>nd</sup> November, 2018  
 Place: Gandhinagar

SUJIT GULATI  
 Managing Director

રવિવાર, તા. ૪ નવેમ્બર, ૨૦૧૮

ગુજરાત સમાચાર (વડોદરા આવૃત્તિ) ૧૭



## GUJARAT STATE FERTILIZERS & CHEMICALS LIMITED

Regd. Office: PO: Fertilizernagar-391750, Dist: Vadodera, Gujarat, India  
CIN No. L99999GJ1962PLC001121 Tel:(0265) 2242451/651/751  
Email:gs@gsfcltd.com Web: www.gsfclimited.com

### Standalone Unaudited Financial Results for the quarter and half year ended 30<sup>th</sup> September, 2018

Particulars	(₹ in lakhs)		
	Quarter ended	Year to date Figures	Quarter ended
	30-09-2018	30-09-2016	30-09-2017
1 Total income from operations	267187	444219	154029
2 *Net Profit / (Loss) for the period (before tax, exceptional and/or extraordinary items)*	31174	40289	10158
3 *Net Profit / (Loss) for the period before tax (after exceptional and/or extraordinary items)*	31174	40289	10158
4 *Net Profit / (Loss) for the period after tax (after exceptional and/or extraordinary items)*	22425	29499	7923
5 Total Comprehensive Income for the period (Comprising Profit/(Loss) for the period (after tax) and Other Comprehensive Income (after tax))	(5,210)	7970	32607
6 Equity Share Capital	7970	7970	7970
7 Earnings Per Share ( of ₹ 2/- each) (for continuing and discontinued operations)			
a) Basic (in ₹):	5.63	7.40	1.99
b) Diluted (in ₹):	5.63	7.40	1.99

#### Notes:

- 1 The above is an extract of the detailed format of Quarterly Financial Results filed with the Stock Exchanges under Regulation 33 of the SEBI (Listing and Other Disclosure Requirements) Regulations, 2015. The full format of the Quarterly Financial Results are available on the Stock Exchange websites (<http://www.nseindia.com> and <http://www.bseindia.com>) and on Company's website (<http://www.gsfclimited.com>)
- 2 The statutory Auditors of the Company have conducted a 'limited review' of the results for the quarter ended on 30th September, 2018.

Date: 2<sup>nd</sup> November, 2018  
Place: Gandhinagar

SUJIT GULATI  
Managing Director

THURSDAY, AUGUST 2, 2018

16 NATION

WWW.FINANCIALEXPRESS.COM

FINANCIAL EXPRESS



## GUJARAT STATE FERTILIZERS & CHEMICALS LIMITED

Regd. Office: PO: Fertilizernagar-391750, Dist: Vadodara, Gujarat, India  
CIN No. L99999GJ1962PLC001121 Tel: (0265) 2242451/651/751  
Email: ho@gsfcltd.com Web: www.gsfclimited.com

### STANDALONE UNAUDITED FINANCIAL RESULTS FOR THE QUARTER ENDED 30<sup>th</sup> JUNE, 2018

Sr. No.	Particulars	₹ in Lakhs			
		Quarter ended		Year ended	
		30-06-2018	31-03-2018	30-06-2017	31-03-2018
1	Total income from operations	177032	205526	117627	630927
2	Net Profit / (Loss) for the period (before Tax, exceptional and / or extraordinary items)	9115	21442	5182	49079
3	Net Profit / (Loss) for the period before tax (after exceptional and / or extraordinary items)	9115	21442	5182	49079
4	Net Profit / (Loss) for the period after tax (after exceptional and / or extraordinary items)	7074	15641	4052	47573
5	Total Comprehensive Income for the period (Comprising Profit / (Loss) for the period (after tax) and Other Comprehensive Income (after tax))	5775	(39,786)	104	79230
6	Equity Share Capital	7970	7970	7970	7970
7	Earnings Per Share (of ₹ 2/- each) (for continuing and discontinued operations)				
	Basic (in ₹)	1.78	3.93	1.02	11.94
	Diluted (in ₹)	1.78	3.93	1.02	11.94

**Notes:**

- (1) The above is an extract of the detailed format of Quarterly Financial Results filed with the Stock Exchanges under Regulation 33 of the SEBI (Listing and Other Disclosure Requirements) Regulations, 2015. The full format of the Quarterly Financial Results are available on the Stock Exchange websites (<http://www.nseindia.com> and <http://www.bseindia.com>) and on Company's website (<http://www.gsfclimited.com>)
- (2) The statutory Auditors of the Company have conducted a 'limited review' of the results for the quarter ended on 30<sup>th</sup> June, 2018.

Date: 31<sup>st</sup> July, 2018  
Place: Gandhinagar

For Gujarat State Fertilizers & Chemicals Ltd.  
**SUJIT GULATI**  
Managing Director



## GUJARAT STATE FERTILIZERS & CHEMICALS LIMITED

Regd. Office: PO: Fertilizernagar-391750, Dist: Vadodara, Gujarat, India  
 CIN No. L99999GJ1962PLC001121 Tel: (0265) 2242451/651/751  
 Email: ho@gsfcltd.com Web: www.gsfclimited.com



### STANDALONE UNAUDITED FINANCIAL RESULTS FOR THE QUARTER ENDED 30<sup>th</sup> JUNE, 2018

Sr. No.	Particulars	(₹ in Lakhs)			
		Quarter ended		Year ended	
		30-06-2018	31-03-2018	30-06-2017	31-03-2018
1	Total income from operations	177032	205526	117627	630927
2	Net Profit / (Loss) for the period (before Tax, exceptional and / or extraordinary items)	9115	21442	5182	49079
3	Net Profit / (Loss) for the period before tax (after exceptional and / or extraordinary items)	9115	21442	5182	49079
4	Net Profit / (Loss) for the period after tax (after exceptional and / or extraordinary items)	7074	15641	4052	47573
5	Total Comprehensive Income for the period (Comprising Profit / (Loss) for the period (after tax) and Other Comprehensive Income (after tax))	5775	(39,786)	104	79230
6	Equity Share Capital	7970	7970	7970	7970
7	Earnings Per Share (of ₹ 2/- each) (for continuing and discontinued operations)				
	Basic (in ₹)	1.78	3.93	1.02	11.94
	Diluted (in ₹)	1.78	3.93	1.02	11.94

#### Notes:

- (1) The above is an extract of the detailed format of Quarterly Financial Results filed with the Stock Exchanges under Regulation 33 of the SEBI (Listing and Other Disclosure Requirements) Regulations, 2015. The full format of the Quarterly Financial Results are available on the Stock Exchange websites (<http://www.nseindia.com> and <http://www.bseindia.com>) and on Company's website (<http://www.gsfclimited.com>)
- (2) The statutory Auditors of the Company have conducted a 'limited review' of the results for the quarter ended on 30<sup>th</sup> June, 2018.

Date: 31<sup>st</sup> July, 2018  
 Place: Gandhinagar

For Gujarat State Fertilizers & Chemicals Ltd.  
 SUJIT GULATI  
 Managing Director



**GUJARAT STATE FERTILIZERS & CHEMICALS LIMITED**

P.O. FERTILIZERNAGAR, DIST. VADODARA - 391750

Regd. Office: PO: Fertilizernagar-391750, Dist: Vadodara, Gujarat, India

CIN No. L99999GJ1962PLC001121 Tel:(0265) 2242451/651/751

Email: ho@gsfcltd.com • Web: www.gsfclimited.com

**Extract of Standalone & Consolidated Unaudited Financial Results for the quarter and half year ended 30th September, 2021**

(₹ in Lakhs)

Sl. No.	Particulars	Standalone			Consolidated		
		Quarter ended	Quarter ended	Half Year ended	Quarter ended	Quarter ended	Half Year ended
		30-Sep-21	30-Sep-20	30-Sep-21	30-Sep-21	30-Sep-20	30-Sep-21
1	Total income from operations	2,51,100	2,07,151	4,38,367	2,53,201	2,11,093	4,38,292
2	Net Profit / (Loss) for the period (before tax, exceptional and/or extraordinary items)	34,106	21,643	51,882	34,780	22,006	52,420
3	Net Profit / (Loss) for the period before tax (after exceptional and/or extraordinary items)	34,106	21,643	51,882	34,780	22,006	52,420
4	Net Profit / (Loss) for the period after tax (after exceptional and/or extraordinary items)	22,616	17,083	36,392	23,129	17,275	36,740
5	Total Comprehensive Income for the period [Comprising Profit/(Loss) for the period (after tax) and Other Comprehensive Income (after tax)]	32,428	26,460	1,15,646	32,941	26,652	1,15,994
6	Equity Share Capital	7,970	7,970	7,970	7,970	7,970	7,970
7	Earnings Per Share (of ₹ 2/- each) (for continuing and discontinued operations)						
	1. Basic (in ₹):	5.67	4.29	9.13	5.80	4.33	9.22
	2. Diluted (in ₹):	5.67	4.29	9.13	5.80	4.33	9.22

**Note:**

- (1) The above is an extract of the detailed format of Quarterly Financial Results filed with the Stock Exchanges under Regulation 33 of the SEBI (Listing and Other Disclosure Requirements) Regulations, 2015. The full format of the Quarterly Financial Results are available on the Stock Exchange websites (<http://www.nseindia.com> and <http://www.bseindia.com>) and on Company's website (<http://www.gsfclimited.com>)
- (2) The statutory Auditors of the Company have conducted a 'limited review' of the results for the quarter ended on 30th September, 2021.

For Gujarat State Fertilizers & Chemicals Ltd

MUKESH PURI

Managing Director

Date: 28th October 2021

Place: Gandhinagar